

Board of Directors Robert Briseno Gary Salvadori Ron Bowen Adjoa McDonald Rizal Aliga

General Manager Gabriel Lanusse

GREATER VALLEJO RECREATION DISTRICT

Mission Statement: Building community and enhancing quality of life through people, parks, and

395 Amador Street, Vallejo, CA 94590-6320 • 707-648-4600 • FAX 707-648-4616

In accordance with California Government Code Section 54957.5, any writing or document that is a public record, relates to an open session agenda item and is distributed less than 72 hours prior to a regular meeting, will be made available for public inspection in the District offices during normal business hours. Documents will also be available electronically at https://www.gvrd.org/about-us/agendas-minutes/

Greater Vallejo Recreation District Board of Directors AGENDA-REGULAR MEETING

November 18, 2021

Administrative Office – Board Room

395 Amador Street

6:30 p.m.

- 1) Call to Order
- 2) Pledge of Allegiance
- 3) Roll Call
- 4) Approval of Agenda

5) Public Comment:

Members of the public may speak on any item not on the agenda but within the jurisdiction of the Board. Items on the agenda can be addressed at the time the matter is taken up. Each speaker is limited to 3 minutes and a spokesperson for an organization is limited to 5 minutes.

6) Presentations:

- A) Congratulations to Dave Flowers, Parks Maintenance Worker on his Retirement (Salvador Nuno)
- B) CalPERS Pension Liability by Oppenheimer Company, Inc.

7) Consent Calendar:

Items listed on the consent calendar are considered routine in nature and may be enacted by one motion. If discussion is required, that item will be removed from the consent calendar and will be considered separately.

- A) Approve Board Minutes-October 28, 2021
- B) Accept Programs and Publicity Committee Minutes-October 4, 2021
- C) Accept Programs and Publicity Committee Minutes-November 1, 2021
- D) Accept Budget and Finance Committee Minutes-October 18, 2021
- E) Accept Facility and Development Committee Minutes-October 18, 2021

In compliance with the Americans with Disabilities Act, if you are a disabled person and you need a disability-related modification or accommodation to participate in this meeting, please contact the District Office at 707-648-4604 or fax 707-648-4616. Requests must be made as soon as possible and at least three (3) full business days before the start of the meeting.

8) Financials:

- A) Approve Financial Statement as of 10/31/2021 (Harman)
- B) Approve Payment of Bills 10/1/2021 through 10/31/2021 (Harman)
- C) Profit and Loss Statement Colusa Street Property Informational Item (Harman)

9) New Business:

- A) Discussion on the Engineers Cost Estimate of \$669,933 for Kitchen, ADA, and Code upgrades at the Vallejo Community Center (Ryans/Nuno)
- B) Approval to Move Forward with Kitchen, ADA and Electric Service upgrades at the Vallejo Community Center (Nuno)
- C) Approve Cancellation of the December 23, 2021 Board Meeting due to the observed Christmas Eve Holiday (Pierson)

10) Staff Reports:

- A) Maintenance Superintendent
- **B) Finance Director**
- C) Human Resources Manager
- D) Recreation Superintendent
- E) General Manager

11) Administrative Items:

Report on District Website (Lanusse)

12) Announcements and Comments from Board Members:

13) Meeting Adjourn:

Next meeting: December 9, 2021



Agenda 6-B

BOARD COMMUNICATION

Date: November 18, 2021

TO: Board Chairperson and Directors

FROM: Gabriel Lanusse, General Manager

SUBJECT: Information Regarding the CalPERS Pension Liability

BACKGROUND OF CSDA FINANCE CORPORATION

The CSDA Finance Corporation ("CSDAFC") is an affiliate organization to the California Special Districts Association ("CSDA".) It was established in 1988 as a 501 (c) (4), public benefit corporation designated to facilitate financings for special districts as well as other local government agencies.

The CSDAFC has a team of municipal financial consultants that provide financing services to CSDA member agencies. The benefit of using a CSDAFC consultant is the CSDA has a responsibility to its member agencies to only recommend providers that have an impeccable reputation, extensive experience, and a successful track record for this specific type of work.

BACKGROUND ON CALPERS UAL

In order to address the District's growing pension costs, staff has been working on strategies to fund current and future pension liabilities. On October 18, 2021, the Board's Finance Committee had a study session and heard presentations from UFI and Brandis Tallman, providing a thorough pension liability assessment and outlining strategies to address pension costs. It has been determined that it is favorable to hire a financing team at this time, and begin working to initiate a lender RFP process for a direct placement method of sale to refinance the District's Unfunded Accrued Liability ("UAL") with CalPERS.

FINANCING DISCUSSION

Based on the information staff and the finance committee members received at the October 18th presentation, it is their recommendation that the District proceed with a refinancing of the UAL which will reduce the interest rate from 6.8% to around 3.50%. Given the small size of the transaction, UFI recommended at the October 18th presentation

that the most cost-effective strategy would be to refinance the UAL via a direct placement method of sale. A direct placement is a loan with a single lender, as opposed to issuing securities in the public bond market. The direct placement method of sale will afford the District lower issuance costs, less staff time, and the ability to lock in the interest rate to hedge against ongoing market fluctuation.

Upon approval of the financing team, Brandis Tallman will administer an RFP to solicit bids from a number of banks. The bids will be reviewed by UFI who will make a recommendation to the District of whom to select as lender. Following lender selection, the financing team will negotiate terms and conditions with the lender. Kutak Rock will draft legal documents that correspond with the term sheet submitted by the winning lender.

RECOMMENDATION

The Board of Directors (the "Board") select CSDA Finance Corporation ("CSDAFC") consultants Brandis Tallman A Division of Oppenheimer & Co. ("Brandis Tallman") to serve as the placement agent, Kutak Rock to serve as bond counsel, CSDAFC to serve as the non-profit counterparty and CSDA Affiliate member Urban Futures Inc. ("UFI") to serve as municipal advisor, and approve necessary proceedings for lease purchase financing of the Greater Vallejo Recreation District's, ("the District") Unfunded Actuarial Liability ("UAL") with CalPERS.

NEXT STEPS

In order to expand on the UAL analysis that has already been done and prepare documentation required to distribute a lender RFP and draft the legal documents to refinance the District's UAL, it is necessary to engage a financing team. Members of the financing team include:

Municipal Advisor (UFI) – Fiduciary to District; structures transaction; assures that fiscal and policy interests are protected; manages financial transaction details.

Bond Counsel (Kutak Rock) – Special Counsel to District; prepares all legal documentation; assures financing is valid and legally binding.

Placement Agent (Brandis Tallman) – Sources capital; administrates a lender RFP to obtain the most aggressive financing pricing and best financing terms.

If the Board approves contracts for the above parties, the process of refinancing the District's UAL will begin. The final structure of the refinancing and associated savings will be brought back for Board approval at the December meeting. This will include the results from the lender RFP process and the compliment of associated legal documents. Completion of the refinancing can be expected in early 2022.

Upon closing, proceeds from the financing will be sent to CalPERS to pay off the District's UAL in full. Cash flow savings are anticipated to begin in the next fiscal year.

LEGAL DOCUMENT DESCRIPTION

Per California State law, the District does not have the power to enter into a financial agreement that obligates it beyond the current fiscal year without a validation action or 2/3 approving vote of its electorate, unless it can satisfy one of the accepted and long standing exceptions to the debt limit. The exception applicable here is known as the "lease exception" to the constitutional debt limit.

If the District's long-term payment obligation is structured as a lease and its payment obligation is strictly in exchange for its beneficial use and or occupancy of the leased asset, the agreement can extend beyond the end of the fiscal year. However, if the District does not have beneficial use and occupancy of the leased asset, its payment obligation "abates" and such abatement of payments is not a default under the lease. Therefore, in order to legally secure the UAL refinancing, the District will need to enter into a real property lease structure.

Real Property Lease. The real property lease structure is secured with an essential purpose asset of the District's, such as a community center or administrative building. The debt service payments are annually appropriated, made from any lawfully available funds. The real property asset must have equal or great value to the financing amount. This structure is widely accepted by lenders and has been utilized by hundreds of agencies in California.



Board of Directors Robert Briseno Gary Salvadori Ron Bowen Adjoa McDonald Rizal Aliga

General Manager Gabriel Lanusse

GREATER VALLEJO RECREATION DISTRICT

Mission Statement: Building community and enhancing quality of life through people, parks, and

395 Amador Street, Vallejo, CA 94590-6320 • 707-648-4600 • FAX 707-648-4616

In accordance with California Government Code Section 54957.5, any writing or document that is a public record, relates to an open session agenda item and is distributed less than 72 hours prior to a regular meeting, will be made available for public inspection in the District offices during normal business hours. *Due to the current closure of the district office, documents will be available electronically at https://www.gvrd.org/about-us/agendas-minutes/

Greater Vallejo Recreation District Board of Directors MINUTES October 28, 2021 – 395 Amador Street 6:30 p.m.

1) Call to Order:

Chairperson Briseno called a regular meeting, of the Board of Directors of the Greater Vallejo Recreation District, to order at 6:30 p.m., October 28, 2021, in the Board Room of the Greater Vallejo Recreation District Office, 395 Amador Street, Vallejo, California.

2) Pledge of Allegiance:

3) Roll Call:

Present: Chairperson Robert Briseno, Vice-Chairperson Gary Salvadori, Directors; Adjoa McDonald, Ron Bowen, and Rizal Aliga (arrived 6:31pm)

Staff: Legal Counsel, Gary Heppell; Human Resources Manager, Casey Halcro; Maintenance Superintendent, Salvador Nuno; Finance Director, Penny Harman; Board Clerk, Kimberly Pierson

Excused: Recreation Superintendent, Antony Ryans; General Manager, Gabe Lanusse

4) Approval of Agenda:

Director McDonald offered the motion, seconded by Director Salvadori to approve the agenda. Director Aliga was absent for the vote. Motion passed.

5) Public Comment:

Members of the public may speak on any item not on the agenda but within the jurisdiction of the Board. Items on the agenda can be addressed at the time the matter is taken up. Each speaker is limited to 3 minutes and a spokesperson for an organization is limited to 5 minutes.

None

6) Consent Calendar:

Items listed on the consent calendar are considered routine in nature and may be enacted by one motion. If discussion is required, that particular item will be removed from the consent calendar and will be considered separately.

A) Approve Board Minutes-October 14, 2021

B) Accept Policies and Personnel Committee Minutes-Oct. 12, 2021
Director Salvadori offered the motion seconded by Director McDonald to approve the Consent Calendar. Motion passed unanimously.

7) Financials:

Approve Proposed Part-Time Pay Range Table (Harman)

Chairperson Briseno left the room for this item due to a conflict of interest. Vice-Chair Salvadori took over the meeting. Director McDonald offered the motion, seconded by Director Aliga to approve the Proposed Part-Time Pay Range Table. Chairperson Briseno was excluded from the vote. Motion passed.

8) New Business:

Approve and Adopt the 10-Year Master Plan (Milkes)

Chairperson Briseno took over the meeting. Consultant Jeff Milkes was in attendance for questions. Director Bowen offered the motion, seconded by Director Salvadori to Approve and Adopt the 10-Year Master Plan. Motion passed unanimously.

9) Staff Reports-Informational Only:

A) Maintenance Superintendent

- Provided updates on the Disc Golf project at Hanns Park, storm damage, and construction at 395/401 Amador Street.
- Announced a cleanup event happening at the Glen Cove Waterfront Park on November 6th.
- Announced a community Halloween event taking place at City Park on October 31st.

B) Finance Director

- Provided an update on GVRD's application for a portion of the \$100 million in COVID-19 Fiscal Relief that is available from the State of California for Special Districts.
 - Informed the board of property tax projections.

C) Human Resources

- Provided an update on recently filled vacant positions.
- Provided updates on COVID.

D) Recreation Department given by the Maintenance Superintendent

- Announced upcoming community events: Nightmare on Glenn Street and Turkey Kit Drive and Go.
- Provided an update on the Floating Pumpkin Patch event that was held at Cunningham Pool.

E) General Manager-No updates given.

10) Announcements and Comments from Board Members:

Director Salvadori passed along a compliment he received regarding Blue Rock Springs Park.

Director Bowen had a couple follow questions regarding the 10-Year Master Plan.

11) Meeting Adjourn:

Director Aliga offered the motion, seconded by Director McDonald to adjourn the meeting at 7:15 p.m. Motion passed unanimously.

Ron Bowen, Board Secretary Date



Agenda 7-B

BOARD COMMUNICATION

Date: November 18, 2021

TO: Board Chairperson and Directors

FROM: Staff

SUBJECT: Accept the Minutes from the Programs and Publicity Committee

meeting October 4, 2021

RECOMMENDATION

To accept the minutes from Programs and Publicity Committee from the October 4, 2021 meeting.

DOCUMENTS AVAILABLE FOR REVIEW

A) Programs and Publicity Committee Minutes from October 4, 2021



GREATER VALLEJO RECREATION DISTRICT

Mission Statement: Building community and enhancing quality of life through people, parks, and programs. Website: www.gvrd.org

Board of Directors Robert Briseno Gary Salvadori Ron C. Bowen Adjoa McDonald Rizal Aliga

General Manager Gabe Lanusse 395 Amador Street, Vallejo, CA 94590-6320 • 707-648-4600 • FAX 707-648-4616

Programs and Publicity Committee Minutes Monday, October 4, 2021 9:00am Administrative Office-Board Room 395 Amador Street

In attendance: Director Bowen, General Manager Lanusse, Recreation Supervisors Tawaratsumida, and Interim Recreation Supervisor Mendoza

Meeting began at 9:00 am

• Website Updates (Streamline)

- a. Streamline specializes on Special Districts such as GVRD.
- b. Admin and Recreation Staff continue training and transferring information to new website.
- c. Attached is a sample of the homepage, still under construction.
- d. New GVRD website will go live late October/early November.
- e. Director Bowen suggested to ensure a search feature is available and add direct registration links.

Activity Guide Updates

- a. New QR Code for digital Activity Guide posted at GVRD facilities and social media.
- b. Spring 2022 production list coming up soon.

Aquatic Programs

- a. All group and private swim lessons are full until mid-October.
- b. New Floating Pumpkin Patch at the Aquatics Complex scheduled October 23 & 24 has 40 registrations.

Children's Wonderland

- a. Free admissions for Vallejo residents started on September 1st. Estimated attendance of 50 quests on weekdays, and 100-125 on weekends.
- b. Concession sales has double the revenue with free admissions.
- c. Every Saturday in October is booked for birthday parties.
- d. 50 families attended the last Movie Night Under the Starts on October 16th to watch Casper.

Community Center Update

- a. COVID Testing site continues in the small meeting room. Request was received to remain open through December.
- b. GVRD will process an invoice for Solano County to reimburse fees for janitorial services.
- c. Contract classes resumed indoors at limited capacity and following Covid guidelines.
- d. Vallejo Community Center and Foley Cultural Center reopened October 1st for indoor events.
- e. North and South Vallejo Community Centers available for meetings and small gatherings.
- f. Limited capacity and Covid guidelines in place for renters.

Community Events (Waterfront Weekend)

- a. Saturday, October 2nd, GVRD was present running the Kids Zone.
- b. Staff promoted GVRD programs, distributed Activity Guides, and flyers.
- c. Kids Zone included games, and giveaways.
- d. GVRD Maintenance Dpt. Assisted with event set-up, tables & chairs.

Registration Software (Sportsman)

- a. New feature allows credit card refunds.
- b. Staff is working on new procedures for financial assistance program (scholarships).

Sports Programs

- a. New session of National Academy of Athletics begins offering soccer, basketball, t-ball, and flag football.
- b. Tennis classes full at maximum capacity with 10 participants.
- c. Flag Football league is a hit with 16 participants.
- d. Jr. Giants 2022 submission sent for GVRD to host next summer.

Sports Leases

a. Finalizing Sports field application, and use agreement for groups such as tennis, pickleball, horseshoe club and bocce.

Youth Services

a. Staff is working on expanding Kids Club programs at Glen Cove and Pennycook. Later plans to reopen Vallejo Charter and Steffan Manor.

b. Youth Dept. continues interviewing on a regular basis for Recreation Leaders.

Vallejo City Unified School District (VCUSD) Grant Funded Programs (staffing)

- a. Programs are operating at limited capacity.
- b. VCUSD new mandate of weekly Covid testing or proof of vaccination card starting October 15th.
- c. Staff working with VCUSD to meet requirements and procedures.

• Program Visits-Discussion

a. General Manager, Gabe Lanusse reported that Director McDonald contacted Recreation Superintendent, Antony Ryans to visit/tour programs. Board members can make a request, similar to the parks tour. Director Bowen mentioned Board members can submit the request to him directly, not to GVRD employees. Programs are offered at multiple locations and different times, how the logistics will work with the members.

Adjourned at 10:00 am

Next Meeting: November 1, 2021



Agenda 7-C

BOARD COMMUNICATION

Date: November 18, 2021

TO: Board Chairperson and Directors

FROM: Staff

SUBJECT: Accept the Minutes from the Programs and Publicity Committee

meeting November 1, 2021

RECOMMENDATION

To accept the minutes from Programs and Publicity Committee from the November 1, 2021 meeting.

DOCUMENTS AVAILABLE FOR REVIEW

A) Programs and Publicity Committee Minutes from November 1, 2021



GREATER VALLEJO RECREATION DISTRICT

Mission Statement: Building community and enhancing quality of life through people, parks, and programs. Website: www.gvrd.org

Board of Directors Robert Briseno Gary Salvadori Ron C. Bowen Adjoa McDonald Rizal Aliga

General Manager Gabe Lanusse 395 Amador Street, Vallejo, CA 94590-6320 • 707-648-4600 • FAX 707-648-4616

Programs and Publicity Committee Minutes Monday, November 1, 2021 9:00am Administrative Office-Board Room 395 Amador Street

In attendance: Director Bowen, Director McDonald,
Maintenance Superintendent Nuno, Recreation Supervisors Tawaratsumida,
and Interim Recreation Supervisor Mendoza

Meeting began at 9:00 am

• Website Update (Streamline)

- a. Flyer announcing new look of GVRD website has been posted on social media.
- b. Admin staff has been working with IT Support final details.
- c. New website live starting today, November 1st.

Activity Guide Update

- a. Spring 2022 production list distributed to Recreation staff.
- b. GVRD will print 2,000 Spring 2022 Activity Guides to be delivered to the Main Office.
- Director McDonald suggested to post information and fees for advertisement on our new website and social media to increase ads.

Aquatic Programs

- a. 1st Annual Floating Pumpkin Patch was a success. A total of 55 kids and 40 adults attended the event on October 23 & 24.
- b. Swim lessons ended mid-October for the season.
- c. Lap swim continues with a consistent enrollment Monday-Saturday.

Children's Wonderland

- a. Nightmare on Glenn Street took place on Friday, October 29th. A huge success with 275 kids and 165 adults that pre-registered for this free event.
- b. We made \$95 on souvenir sales (flashing mouthpieces, glow sticks & light sabers).
- c. Park remains open through the end of November, closed on Tuesdays.
- d. Starting in December, park opens Saturdays and Sundays only.
- e. Hiring for Assistant Coordinator and Rec Leader positions.

Community Center Update

- a. Successfully completed the reopening and 1st month of indoor events. Foley Cultural Center had 3 events, Vallejo Community Center 2 event, and Norman C. King South Vallejo Community Center 1 event.
- b. Security Guard Services Request for Quote closed on October 22nd with only 1 submission.
- c. Foley Cultural Center will close mid-November through mid-January for renovations, including floors and sound panels.

Community Events

- a. Turkey Kit Drive-N-Go scheduled on Wednesday, November 24th.
- b. Now accepting non-perishable food donations at the Vallejo Community Center and Cunningham Complex. Monetary donations available through GVRD PayPal account.
- c. Donation letters sent to community partners.

Sports Programs

- a. Adult COED Softball league began on October 8th with 5 teams.
- b. National Academy of Athletics new proposal for winter/spring programs, including indoor sports camp.
- c. Met with horseshoe club to review the new user agreement.

Youth Services

- a. Glen Cove & Pennycook before school program cancelled due to low enrollment. These sites are still offering after school programs.
- b. GVRD partnered with the testing site at the Norman C. King South Vallejo Community Center for free weekly testing for employees.

Field Scheduling for User Groups

- a. Sports field rental application form completed, waiting on final approval. New application will be required by all fields, courts, and pits requests.
- b. Directors Bowen and McDonald suggested to set resident and non-resident fees for the next fiscal year.

Adjourned at 9:53 am



Agenda 7-D

BOARD COMMUNICATION

Date: November 18, 2021

TO: Board Chairperson and Directors

FROM: Staff

SUBJECT: Accept the Minutes from the Budget and Finance Committee meeting

October 18, 2021

RECOMMENDATION

To accept the minutes from Budget and Finance Committee from the October 18, 2021 meeting.

DOCUMENTS AVAILABLE FOR REVIEW

A) Budget and Finance Committee Minutes from October 18, 2021.



GREATER VALLEJO RECREATION DISTRICT

Mission Statement: Building community and enhancing quality of life through people, parks, and programs. Website: www.gvrd.org

Board of Directors Robert Briseno Gary Salvadori Ron Bowen Adjoa McDonald Rizal Aliga

General Manager

Gabe Lanusse

395 Amador Street, Vallejo, CA 94590-6320 • 707-648-4600 • FAX 707-648-4616

Budget and Finance Committee Minutes Monday, October 18, 2021 Administrative Office-Board Room 395 Amador Street

In attendance: Director Aliga,
General Manager Lanusse, Finance Director Harman
Excused: Director McDonald

Meeting began: 6:30 PM

1. Presentation – CalPERS Pension Liability (Jeffrey Land, Oppenheimer Co.)

Mr. Land, of Oppenheimer Co., provided a presentation on the CalPERS pension liability. He explained the liability and how it changes over time. He presented some options for funding the liability.

2. Budget Calendar Process

Finance Director Harman, and General Manager Lanusse went over how the budget calendar process works – generally starting in January each year.

Adjourned at 7:50 PM



Agenda 7-E

BOARD COMMUNICATION

Date: November 18, 2021

TO: Board Chairperson and Directors

FROM: Staff

SUBJECT: Accept the Minutes from the Facility and Development Committee

meeting November 18, 2021

RECOMMENDATION

To accept the minutes from Facility and Development Committee from the November 18, 2021 meeting.

DOCUMENTS AVAILABLE FOR REVIEW

A) Facility and Development Committee Minutes from November 18, 2021



GREATER VALLEJO RECREATION DISTRICT

Mission Statement: Building community and enhancing quality of life through people, parks, and programs. Website: www.gvrd.org

Board of Directors Robert Briseno Gary Salvadori Ron C. Bowen Adjoa McDonald Rizal Aliga 395 Amador Street, Vallejo, CA 94590-6320 • 707-648-4600 • FAX 707-648-4616

General Manager Gabe Lanusse

Facility and Development Committee Minutes
Monday, 18, 2021
3:00 p.m.
Administrative Office-Board Room
395 Amador Street

In attendance: Director Bowen, Director Salvadori, General Manager Lanusse, Maintenance Superintendent Nuno

Meeting began 3:00 pm

1. Presentation- Wilson Avenue Property (Tim Hiemstra)

Tim Hiemstra did a presentation on a property he owns on Wilson Avenue near River Park. Originally Tim's idea was to build a hotel on this property, but now he is offering this property for sale or lease to GVRD.

2. Presentation- Field Usage/Condition (Vallejo United Soccer)

Ricardo Ledesma, a representative of Vallejo United did a presentation about their soccer development program in Vallejo. Vallejo United expressed that it has been difficult to book the artificial field since it is being used by the adult soccer leagues, and all the trash they leave behind. They would like to have some available days during the week where they can use Dan Foley artificial soccer field for their practices.

3. 395-401 Amador Street Construction Update:

Maintenance Superintendent Nuno reported that staff is working with legal counsel on generating the contract for the remodeling of these buildings. The seismic retrofit of the 401 building on the HR offices is progressing and the concrete foundation should be poured soon.

4. Hanns Park Disc Golf Course:

Maintenance Superintendent Nuno reported that staff continues working on building the disc golf course. Staff installed all the sleeves for the baskets and will be working on pouring the concrete for the tee pads.

5. Franklin Middle School Lease:

General Manager Lanusse reported that he will be meeting with the School Superintendent to continue discussing the agreement for the gym and the sports fields.

6. Vallejo Community Center Upgrades:

Maintenance Superintendent Nuno reported that will be working with the Recreation Department to get the information together to present to the board for direction on the kitchen improvements.

7. Cunningham Pool Upgrades:

Maintenance Superintendent reported that plans for the restrooms ADA upgrades were submitted to the City for their review, and once they get approved, staff will be requesting for proposals from contractors.

Adjourned at 4:33 pm

Next Meeting: November 15, 2021

Greater Vallejo Recreation District Financial Report Year-to-Date as of October 31, 2021 All Funds

Revenue		Actual <u>Yr to Date</u>	Annual <u>Budget</u>	Amount <u>Remaining</u>	<u>Percent</u>
Ac	dministration	43,835	7,930,654	7,886,819	0.55%
	uildings & Trades	0	0	0	0.00%
	ark Maintenance & Visitor Service	108,693	203,400	94,707	53.44%
Re	ecreation	326,149	1,537,811	1,211,662	21.21%
	Total Revenues	478,677	9,671,865	9,193,188	4.95%
F	_	Astrol	A	A 4	
Expenses	<u>s</u>	Actual	Annual	Amount	Doroont
		Yr to Date	<u>Budget</u>	<u>Remaining</u>	<u>Percent</u>
Ad	Iministration & General Support	660,136	2,338,116	1,677,980	28.23%
Pla	anning & Development	26,820	173,688	146,868	15.44%
Bu	uildings & Trades	340,924	1,378,322	1,037,398	24.73%
Vis	sitor Services	32,428	153,174	120,746	21.17%
	indscaping & Grounds	545,980	2,140,444	1,594,464	25.51%
Re	ecreation	954,708	3,656,695	2,701,987	26.11%
De	eferred Maintenance	0	0	0	0.00%
	ontingency Reserve	0	22,826	22,826	0.00%
Re	etiree Medical Benefit - OPEB	0	0	0	0.00%
	Total Expenditures	2,560,996	9,863,265	7,302,269	25.96%
Ne	et Revenues Over (Expenditures)	(2,082,319)	(191,400)	1,890,919	

Greater Vallejo Recreation District Financial Report Year-to-Date 7/2021-10/2021 All Funds Detailed

	All Fullus Detailed					
Revenues		Actual	Annual			
201		Yr to Date	Budget	Variance	Percent	
001	Administration	43,835	7,930,654	7,886,819	0.55%	43,835
200	Planning & Development	0	0	0	0.00%	
300	Buildings & Trades	0	0	0	0.00%	-
301	Visitor Services	108,693	203,400	94,707	53.44%	108,693
310	Landscaping & Grounds	0	0	0	0.00%	
010	Recreation Administration	1,050	0	(1,050)	0.00%	
415	Children's Wonderland	29,576	41,605	12,030	71.09%	
430	Break Camp	12,463	45,098	32,635	27.64%	
450	VCC	15,382	55,104	39,723	27.91%	
451	FCC	35,069	178,794	143,725	19.61%	
460	Sports	40,796	72,407	31,611	56.34%	
465	Community Programs	180	19,925	19,745	0.90%	
480	ExLP	0	317,630	317,630	0.00%	
481	After School Programs	59,758	315,140	255,382	18.96%	
486	Teen Services	0	5,825	5,825	0.00%	
490	R.E.A.C.H.	0	3,148	3,148	0.00%	
720	NVCC	2,539	24,878	22,339	10.21%	
721	SVCC	5,114	40,772	35,658	12.54%	
730	Cunningham Pool	124,224	417,485	293,261	29.76%	326,149
	Total Revenues	478,677	9,671,865	9,193,188	4.95%	478,677
Expenses		Actual	Annual			
		Yr to Date	<u>Budget</u>	<u>Variance</u>	Percent	
001	Administration	427,456	1,504,029	1,076,573	28.42%	
007	Human Resources	112,107	423,494	311,387	26.47%	
100	Finance	120,573	410,593	290,021	29.37%	660,136
200	Planning & Development	26,820	173,688	146,868	15.44%	26,820
300	Buildings & Trades	340,924	1,378,322	1,037,398	24.73%	340,924
301	Visitor Services	32,428	153,174	120,746	21.17%	32,428
310	Landscaping & Grounds	545,980	2,140,444	1,594,464	25.51%	545,980
010	Recreation Administration	129,626	435,598	305,972	29.76%	
415	Children's Wonderland	44,622	113,439	68,817	39.34%	
430	Break Camp	46,629	140,620	93,991	33.16%	
450	VCC	35,795	197,006	161,211	18.17%	
451	FCC	60,728	282,717	221,989	21.48%	
460	Sports	41,357	183,378	142,021	22.55%	
465	Community Programs	9,187	124,160	114,973	7.40%	
480	ExLP	128,267	564,884	436,617	22.71%	
481	After School Programs	58,862	418,046	359,184	14.08%	
486	Teen Services	390	15,787	15,397	2.47%	
490	R.E.A.C.H.	360	8,367	8,007	4.30%	
720	NVCC	27,945	108,027	80,082	25.87%	
721	SVCC	29,561	185,356	155,795	15.95%	
730	Cunningham Pool	341,379	879,310	537,931	38.82%	954,708
	Deferred Maintenance	0	0	0		
	Contingency Reserve	0	22,826	22,826	0.00%	
	Retiree Medical Benefit - OPEB	0	0	0		
	Total Expenditures	2,560,996	9,863,265	7,302,269	25.96%	2,560,996
	Net Revenues Over (Expenditures)	(2,082,319)	(191,400)	1,890,919		(2,082,319)

Greater Vallejo Recreation District Financial Report Year-to-Date as of October 31, 2021 Measure K

Revenue	Actual Yr to Date	Annual <u>Budget</u>	Amount <u>Remaining</u>	Percent
Administration	0	2,102,787	2,102,787	0.00%
Total Revenues	0	2,102,787	2,102,787	0.00%
Expenses	Actual Yr to Date	Annual <u>Budget</u>	Amount <u>Remaining</u>	Percent
Administration & General Support Buildings & Trades Landscaping & Grounds Recreation	15,346 179,106 100,938 180,235	99,000 843,520 685,852 706,668	83,654 664,414 584,914 526,433	15.50% 21.23% 14.72% 25.50%
Total Expenditures	475,625	2,335,040	1,859,415	20.37%
Net Revenues Over (Expenditures)	(475,625)	(232,253)	243,372	

Greater Vallejo Recreation District Financial Report Year-to-Date 7/2021-10/2021

	Measure K Detailed					
Revenue	es	Actual	Annual			
		Yr to Date	<u>Budget</u>	Variance	Percent	
001	Administration	0	2,102,787	2,102,787	0.00%	
007	Human Resources	0	0	0		
100	Finance	0	0	0		-
200	Planning & Development	0	0	0		
300	Buildings & Trades	0	0	0		
301	Visitor Services	. 0	0	0		
310	Landscaping and Grounds	0	0	0		
010	Recreation Administration	0	0	0		
415	Children's Wonderland	0	0	0		
430	Break Camp	0	0	0		
450	VCC	0	0	0		
451	FCC	0	0	0		
460	Sports	0	0	0		
462	Mare Island Sports Center	0	0	0		
465	Special Events	0	0	0		
475	Cool School	0	0	0		
480	21st Century After School	0	0	0		
481	After School Programs	0	0	0		
486	Teen Services	0	0	0		
490	R.E.A.C.H.	0	0	0		
720	NVCC	0	0	0		
721	SVCC	0	0	0		
730	Cunningham Pool	0	0	0		
	Total Revenues		2.102.787	2.102.787	0.00%	0
	Total Revenues	0	2,102,787	2,102,787	0.00%	0
Expense				2,102,787	0.00%	0
Expense		O Actual Yr to Date	2,102,787 Annual Budget		0.00%	0
Expense		Actual Yr to Date	Annual	2,102,787 <u>Variance</u> 83,654	3	0
	<u>es</u>	Actual	Annual Budget	<u>Variance</u>	Percent	0
001	Administration	Actual Yr to Date 15,346	Annual Budget 99,000	<u>Variance</u> 83,654	Percent	15,346
001 007	Administration Human Resources	Actual Yr to Date 15,346 0	Annual Budget 99,000	<u>Variance</u> 83,654 0	Percent 15.50%	
001 007 100	Administration Human Resources Finance	Actual <u>Yr to Date</u> 15,346 0 0	Annual <u>Budget</u> 99,000 0 2,000	<u>Variance</u> 83,654 0 2,000	Percent 15.50%	
001 007 100 200	Administration Human Resources Finance Planning & Development	Actual <u>Yr to Date</u> 15,346 0 0	Annual Budget 99,000 0 2,000	<u>Variance</u> 83,654 0 2,000	Percent 15.50% 0.00%	15,346
001 007 100 200 300	Administration Human Resources Finance Planning & Development Buildings & Trades	Actual <u>Yr to Date</u> 15,346 0 0 179,106	Annual <u>Budget</u> 99,000 0 2,000 0 843,520	Variance 83,654 0 2,000 0 664,414	Percent 15.50% 0.00%	15,346
001 007 100 200 300 301	Administration Human Resources Finance Planning & Development Buildings & Trades Visitor Services	Actual <u>Yr to Date</u> 15,346 0 0 179,106 0 100,938 1,305	Annual Budget 99,000 0 2,000 0 843,520 0 685,852 13,350	Variance 83,654 0 2,000 0 664,414 0 584,914 12,045	Percent 15.50% 0.00% 21.23% 14.72%	15,346 179,106
001 007 100 200 300 301 310	Administration Human Resources Finance Planning & Development Buildings & Trades Visitor Services Landscaping & Grounds	Actual <u>Yr to Date</u> 15,346 0 0 179,106 0 100,938	Annual <u>Budget</u> 99,000 0 2,000 0 843,520 0 685,852	Variance 83,654 0 2,000 0 664,414 0 584,914	Percent 15.50% 0.00% 21.23%	15,346 179,106
001 007 100 200 300 301 310 010	Administration Human Resources Finance Planning & Development Buildings & Trades Visitor Services Landscaping & Grounds Recreation Administration	Actual Yr to Date 15,346 0 0 179,106 0 100,938 1,305 21,129 0	Annual Budget 99,000 0 2,000 0 843,520 0 685,852 13,350 83,537 0	Variance 83,654 0 2,000 0 664,414 0 584,914 12,045 62,408 0	Percent 15.50% 0.00% 21.23% 14.72%	15,346 179,106
001 007 100 200 300 301 310 010 415	Administration Human Resources Finance Planning & Development Buildings & Trades Visitor Services Landscaping & Grounds Recreation Administration Children's Wonderland	Actual Yr to Date 15,346 0 0 179,106 0 100,938 1,305 21,129 0 2,924	Annual Budget 99,000 0 2,000 0 843,520 0 685,852 13,350 83,537	Variance 83,654 0 2,000 0 664,414 0 584,914 12,045 62,408	Percent 15.50% 0.00% 21.23% 14.72% 25.29% 21.25%	15,346 179,106
001 007 100 200 300 301 310 010 415 430	Administration Human Resources Finance Planning & Development Buildings & Trades Visitor Services Landscaping & Grounds Recreation Administration Children's Wonderland Break Camp	Actual Yr to Date 15,346 0 0 179,106 0 100,938 1,305 21,129 0	Annual Budget 99,000 0 2,000 0 843,520 0 685,852 13,350 83,537 0 13,762 61,840	Variance 83,654 0 2,000 0 664,414 0 584,914 12,045 62,408 0	Percent 15.50% 0.00% 21.23% 14.72% 25.29%	15,346 179,106
001 007 100 200 300 301 310 010 415 430 450 451 460	Administration Human Resources Finance Planning & Development Buildings & Trades Visitor Services Landscaping & Grounds Recreation Administration Children's Wonderland Break Camp VCC FCC Sports	Actual Yr to Date 15,346 0 0 179,106 0 100,938 1,305 21,129 0 2,924 15,788 7,857	Annual Budget 99,000 0 2,000 0 843,520 0 685,852 13,350 83,537 0 13,762 61,840 64,197	Variance 83,654 0 2,000 0 664,414 0 584,914 12,045 62,408 0 10,838 46,052 56,340	Percent 15.50% 0.00% 21.23% 14.72% 25.29% 21.25% 25.53% 12.24%	15,346 179,106
001 007 100 200 300 301 310 010 415 430 450 451 460 465	Administration Human Resources Finance Planning & Development Buildings & Trades Visitor Services Landscaping & Grounds Recreation Administration Children's Wonderland Break Camp VCC FCC Sports Community Services	Actual Yr to Date 15,346 0 0 179,106 0 100,938 1,305 21,129 0 2,924 15,788	Annual Budget 99,000 0 2,000 0 843,520 0 685,852 13,350 83,537 0 13,762 61,840	Variance 83,654 0 2,000 0 664,414 0 584,914 12,045 62,408 0 10,838 46,052	Percent 15.50% 0.00% 21.23% 14.72% 25.29% 21.25% 25.53%	15,346 179,106
001 007 100 200 300 301 310 010 415 430 450 451 460 465 480	Administration Human Resources Finance Planning & Development Buildings & Trades Visitor Services Landscaping & Grounds Recreation Administration Children's Wonderland Break Camp VCC FCC Sports Community Services 21st Century After School	Actual Yr to Date 15,346 0 0 179,106 0 100,938 1,305 21,129 0 2,924 15,788 7,857 1,023 0	Annual Budget 99,000 0 2,000 0 843,520 0 685,852 13,350 83,537 0 13,762 61,840 64,197 43,926 0	Variance 83,654 0 2,000 0 664,414 0 584,914 12,045 62,408 0 10,838 46,052 56,340 42,903 0	Percent 15.50% 0.00% 21.23% 14.72% 25.29% 21.25% 25.53% 12.24%	15,346 179,106
001 007 100 200 300 301 310 010 415 430 450 451 460 465 480 481	Administration Human Resources Finance Planning & Development Buildings & Trades Visitor Services Landscaping & Grounds Recreation Administration Children's Wonderland Break Camp VCC FCC Sports Community Services 21st Century After School After School Programs	Actual Yr to Date 15,346 0 0 179,106 0 100,938 1,305 21,129 0 2,924 15,788 7,857 1,023 0 0	Annual Budget 99,000 0 2,000 0 843,520 0 685,852 13,350 83,537 0 13,762 61,840 64,197 43,926 0 0	Variance 83,654 0 2,000 0 664,414 0 584,914 12,045 62,408 0 10,838 46,052 56,340 42,903 0 0	Percent 15.50% 0.00% 21.23% 14.72% 25.29% 21.25% 25.53% 12.24% 2.33%	15,346 179,106
001 007 100 200 300 301 310 010 415 430 450 451 460 465 480 481 486	Administration Human Resources Finance Planning & Development Buildings & Trades Visitor Services Landscaping & Grounds Recreation Administration Children's Wonderland Break Camp VCC FCC Sports Community Services 21st Century After School After School Programs Teen Services	Actual Yr to Date 15,346 0 0 179,106 0 100,938 1,305 21,129 0 2,924 15,788 7,857 1,023 0 0 75	Annual Budget 99,000 0 2,000 0 843,520 0 685,852 13,350 83,537 0 13,762 61,840 64,197 43,926 0 0 4,718	Variance 83,654 0 2,000 0 664,414 0 584,914 12,045 62,408 0 10,838 46,052 56,340 42,903 0 4,643	Percent 15.50% 0.00% 21.23% 14.72% 25.29% 21.25% 25.53% 12.24% 2.33% 1.58%	15,346 179,106
001 007 100 200 300 301 310 010 415 430 450 451 460 465 480 481 486 490	Administration Human Resources Finance Planning & Development Buildings & Trades Visitor Services Landscaping & Grounds Recreation Administration Children's Wonderland Break Camp VCC FCC Sports Community Services 21st Century After School After School Programs Teen Services R.E.A.C.H.	Actual Yr to Date 15,346 0 0 179,106 0 100,938 1,305 21,129 0 2,924 15,788 7,857 1,023 0 0 75 44	Annual Budget 99,000 0 2,000 0 843,520 0 685,852 13,350 83,537 0 13,762 61,840 64,197 43,926 0 0 4,718 2,784	Variance 83,654 0 2,000 0 664,414 0 584,914 12,045 62,408 0 10,838 46,052 56,340 42,903 0 4,643 2,740	Percent 15.50% 0.00% 21.23% 14.72% 25.29% 21.25% 25.53% 12.24% 2.33% 1.58% 1.58%	15,346 179,106
001 007 100 200 300 301 310 010 415 430 450 451 460 465 481 486 490 720	Administration Human Resources Finance Planning & Development Buildings & Trades Visitor Services Landscaping & Grounds Recreation Administration Children's Wonderland Break Camp VCC FCC Sports Community Services 21st Century After School After School Programs Teen Services R.E.A.C.H. NVCC	Actual Yr to Date 15,346 0 0 179,106 0 100,938 1,305 21,129 0 2,924 15,788 7,857 1,023 0 0 75 44 3,717	Annual Budget 99,000 0 2,000 0 843,520 0 685,852 13,350 83,537 0 13,762 61,840 64,197 43,926 0 0 4,718 2,784 10,200	Variance 83,654 0 2,000 0 664,414 0 584,914 12,045 62,408 0 10,838 46,052 56,340 42,903 0 0 4,643 2,740 6,483	Percent 15.50% 0.00% 21.23% 14.72% 25.29% 21.25% 25.53% 12.24% 2.33% 1.58% 1.58% 36.44%	15,346 179,106
001 007 100 200 300 301 310 010 415 430 450 451 460 465 480 481 486 490	Administration Human Resources Finance Planning & Development Buildings & Trades Visitor Services Landscaping & Grounds Recreation Administration Children's Wonderland Break Camp VCC FCC Sports Community Services 21st Century After School After School Programs Teen Services R.E.A.C.H.	Actual Yr to Date 15,346 0 0 179,106 0 100,938 1,305 21,129 0 2,924 15,788 7,857 1,023 0 0 75 44	Annual Budget 99,000 0 2,000 0 843,520 0 685,852 13,350 83,537 0 13,762 61,840 64,197 43,926 0 0 4,718 2,784	Variance 83,654 0 2,000 0 664,414 0 584,914 12,045 62,408 0 10,838 46,052 56,340 42,903 0 4,643 2,740	Percent 15.50% 0.00% 21.23% 14.72% 25.29% 21.25% 25.53% 12.24% 2.33% 1.58% 1.58%	15,346 179,106

Net Revenues Over (Expenditures)

Total Expenditures

Deferred Maintenance

Retiree Medical Benefit - OPEB

Contingency Reserve

1,861,414

20.35%

475,626

2,337,040

0

0

0

475,626

Greater Vallejo Recreation District Balance Sheet All Funds Combined October 31, 2021

Assets			
Cash - Solano County	3,147,375.64		
Cash - General Account - Bank of the West	250,740.12		
	(5,903.21)		
Cash - Payroll - Bank of the West			
Cash - Umpqua Bank - Reserve Account	1,627,428.92		
Cash - Retiree Benefit Trust Fund	1,298,303.93		*
Accounts Receivable	8,553.17		
		Total Assets	6,326,498.57
Liabilities			
Accounts Payable	27,846.46		
Payroll Related Payables	(7,015.12)		
Building Deposits Payable	35,841.12		
Amount Due Customers - Etrak	4,095.78		
Total Liabilities		60,768.24	
Net Assets			
Fund Balance - Restricted Operating Reserve	400,000.00		
Fund Balance - Unrestricted Operating Reserve	5,039,140.25		
Fund Balance - Restricted Retiree Benefit	1,298,303.93		
Fund Balance - Designated Reserve 15%	1,627,428.92		
Excess Revenues Over Expenses	(2,099,142.77)	0.005.700.00	
Total Net Assets	_	6,265,730.33	
	Total Liabilities	and Net Assets	6,326,498.57

Revenue and Expense Variance Report October, 2021

	For October Only Cumulative through October				4							
	Anticipa	ted	Ac	tual	Anticip	ated	Act	ual				
	%	\$	Actual	Over/(Under)	%	\$	Actual	Over/(Under)	Adopted Budget	Projected at Year End	Variance	Notes
REVENUES												
Taxes	0.0%	\$0	\$0	\$0	0.0%	\$0	\$0	0.00	7,483,812	\$7,483,812	\$0	
Park Rental	5.7%	\$11,600	\$15,329	\$3,729	29.4%	\$59,728	\$108,693	48,964.72	203,400	\$370,146	40	
Recreation User Fees	7.9%	\$121,300	\$72,885	(\$48,415)	28.3%	\$434,855	\$326,151	(108,703.94)	1,537,811	\$1,153,393		
Other Revenues	3.8%	\$16,800	\$17,813	\$1,013	21.6%	\$96,723	\$43,835	(52,888.32)	446,842	\$202,509	(\$244,333)	
Total Revenues		\$149,700	\$106,027	(\$43,673)		\$591,307	\$478,679	(112,627.54)	9,671,865	\$9,209,859		1
EXPENSES												
Administration	7.2%	\$167,900	\$134,750	(\$33,150)	31.9%	\$745,529	\$660,136	(85,393.00)	2,338,116	\$2,070,308	(\$267,808)	
Parks Maintenance	6.3%	\$240,500	\$245,634	\$5,134	26.0%	\$1,000,711	\$946,152	(54,558.50)		\$3,635,965	(\$209,663)	
Recreation Programs	8.0%	\$293,400	\$257,342	(\$36,058)	32.2%	\$1,178,220	\$954,708	(223,512.50)	3,656,695	\$2,963,007	(\$693,688)	1
Total Expenses	8.	\$701,800	\$637,726	(\$64,074)		\$2,924,460	\$2,560,996	(363,464.00)	9,840,439	\$8,669,280	(\$1,171,159)	1

Change in Fund Balance (168,574) \$540,579 \$709,153

Greater Vallejo Recreation District (0GVRD)

Page 1

Document Number	Date	Payee Name / Description	Amour
65895	10/01/2021	Bayshore Materials	\$152.54
65896	10/01/2021	Bert Williams & Sons Inc	\$254.00
65897	10/01/2021	Morgan Alarm Co., Inc	\$692.0
65898	10/01/2021	O'Connor Lumber	\$578.7
65899	10/01/2021	TMT Enterprises, Inc	\$1,430.5
		· ·	\$11.00
65900 65004	10/01/2021	Alhambra B & G Tires Of Vallejo	\$37.0
65901	10/01/2021	·	\$123.0
65902	10/01/2021	Brandon Brown	\$88.6
65903	10/01/2021	AT&T	\$45.0
65904 85005	10/01/2021	Linda Chagnon	\$6,582.4
65905	10/01/2021	CITY OF VALLEJO	\$135.0
65906	10/01/2021	Clark Pest Control	\$3,600.0
65907	10/01/2021	Clean America Janitorial LLC	\$1,232.8
65908	10/01/2021	Cole Supply Co., Inc.	\$169.8
65909	10/01/2021	Comcast	\$1,523.7
65910	10/01/2021	Commercial Pool Systems, Inc	\$165.0
65911	10/01/2021	Latisha Cox	\$225.0
65912	10/01/2021	DTSC	\$60.0
65913	10/01/2021	Kimberly Fabrizi	
65914	10/01/2021	George's Towing Co.	\$115.0
65915	10/01/2021	Green Valley Aloha Saw & Mower	\$102.4
65916	10/01/2021	Lincoln Aquatics	\$451.2
35917	10/01/2021	Mathews & Son's Automotive, Inc.	\$496.1
65918	10/01/2021	Melnisha Parker	\$300.0
35919	10/01/2021	PROforma	\$165.6
65920	10/01/2021	Anastasiya Tatarzhytskaya	\$170.0
65921	10/01/2021	Tru Green	\$265.0
65922	10/01/2021	Liang Zhao	\$200.0
65923	10/08/2021	Orlando Wynn	\$3,200.0
65925	10/08/2021	SEIU LOCAL #1021	\$332.4
65926	10/08/2021	Franchise Tax Board	\$100.0
65927	10/08/2021	IBEW 1245	\$470.9
65928	10/12/2021	O'Connor Lumber	\$140.5
65929	10/12/2021	PG&E	\$2,714.8
65930	10/12/2021	R & S Erection Of Vallejo, Inc	\$265.0
65931	10/12/2021	Syar Industries, Inc.	\$19.6
65932	10/12/2021	TMT Enterprises, Inc	\$81.2
65933	10/12/2021	All Star Rents	\$1,927.8
65934	10/12/2021	Lizette Baker	\$30.0
65935	10/12/2021	BPX Printing & Graphics	\$43.7
65936	10/12/2021	Break It Down Soul Line Dance	\$57.0
65937	10/12/2021	AT&T	\$180.7
65938	10/12/2021	Candido Construction	\$17,050.0
65939	10/12/2021	Cole Supply Co., Inc.	\$196.1
65940	10/12/2021	Commercial Energy Of Montana	\$2,167.8
65941	10/12/2021	Commercial Pool Systems, Inc	\$4,504.0
65942	10/12/2021	GreatAmerica Financial Services	\$1,735.0
65943	10/12/2021	Casey Halcro	\$36.5
65944	10/12/2021	Indica Hargraves	\$50.0
65945	10/12/2021	Mary Henderson	\$40.0
65946	10/12/2021	Abigail Hernandez	\$581.0
65947	10/12/2021	Daniela Hernandez	\$30.0
65948	10/12/2021	Karen Houston	\$579.0
65949	10/12/2021	Jack & Jill	\$150.5 \$150.5
65950	10/12/2021	Derrick Leonard	
65951	10/12/2021	Steven Logoteta	\$28.0 \$45.0

Greater Vallejo Recreation District (0GVRD)

Page 2

Danishan Alice Co.	Det:	Davis Nows / Danget-At	Amoun
Document Number	Date	Payee Name / Description	\$108.00
65952	10/12/2021	Virlynda Luciano	\$249.90
65953	10/12/2021	Lorna Mandap	\$460.53
65954	10/12/2021	Mathews & Son's Automotive, Inc.	\$400.55 \$512.50
65955	10/12/2021	Monarch Engineering	\$9,362.50
65956	10/12/2021	Moore Design Group	
65957	10/12/2021	Municipal Resource Group, LLC	\$3,300.00 \$2,834.61
65958	10/12/2021	NBS	· ·
65959	10/12/2021	Marie Nicholas	\$72.00
65960	10/12/2021	Melissa Nold	\$200.00
65961	10/12/2021	Quench USA, Inc.	\$86.96
65962	10/12/2021	Ray Ramos	\$65.00
65963	10/12/2021	Jacalyn E Robinson	\$218.40
65964	10/12/2021	Sierra Truck And Van, Inc.	\$312.51
65965	10/12/2021	Aljah Smith	\$50.00
65966	10/12/2021	Matthew Souther	\$148.00
65967	10/12/2021	The Office City	\$66.36
65968	10/12/2021	Frankie Valentine-Flores	\$537.00
65969	10/12/2021	Verizon Wireless	\$1,266.45
65970	10/12/2021	Ashley Whaley	\$50.00
65971	10/12/2021	David Padilla	\$100.00
65972	10/13/2021	Metropolitan Life Insurance Company	\$5,371.04
65973	10/15/2021	US Bank Corporate Payment System	\$17,265.89
65974	10/18/2021	Bert Williams & Sons Inc	\$85.48
65975	10/18/2021	O'Connor Lumber	\$0.00
65976	10/18/2021	O'Connor Lumber	\$0.00
65977	10/18/2021	O'Connor Lumber	\$0.00
65978	10/18/2021	O'Connor Lumber	\$0.00
65979	10/18/2021	O'Connor Lumber	\$3,585.54
65980	10/18/2021	State Of California	\$416.00
65981	10/18/2021	Tecogen	\$933.68
65982	10/18/2021	B & G Tires Of Vallejo	\$295,89
65983	10/18/2021	Todd Blakely	\$50.00
65984	10/18/2021	BrightView Landscape Services, Inc.	\$836.0
65985	10/18/2021	Malik Brown	\$56.70
65986	10/18/2021	AT&T	\$46.0
65987	10/18/2021	City Of Foster City	\$520.0
65988	10/18/2021	Cole Supply Co., Inc.	\$300.0
65989	10/18/2021	Comcast	\$339.70
65990	10/18/2021	Commercial Pool Systems, Inc	\$3,598.0
65991	10/18/2021	Elizabeth Deamaral	\$50.0
		Valerie Devine	\$50.0
65992	10/18/2021	· • · · · · · · · · · · · · · · · · · ·	\$2,204.0
65993	10/18/2021	Dude Solutions, Inc.	• •
65994	10/18/2021	Green Valley Aloha Saw & Mower	\$1,046.84 \$4,470.00
65995	10/18/2021	GreenPlay LLC	\$1,470.0
65996	10/18/2021	Leilani Hearen	\$50.0
65997	10/18/2021	Hector Hernandez	\$240.0
65998	10/18/2021	Kristi Hernandez	\$50.00
65999	10/18/2021	Stephanie Jones	\$50.0
66000	10/18/2021	Lisa Jordan	\$50.0
66001	10/18/2021	Jannah Lunar-Kaplli	\$50,0
66002	10/18/2021	M & M Sanitary LLC	\$287.1
66003	10/18/2021	Gina Pond	\$50.0
66004	10/18/2021	PROforma	\$472.5
66005	10/18/2021	Rhinos Roofing Company	\$3,695.0
66006	10/18/2021	RRM Design Group	\$3,567.5
66007	10/18/2021	Sharon Shevelon	\$336.0

Greater Vallejo Recreation District (0GVRD)

Page 3

Date 10/18/2021 10/18/2021 10/18/2021 10/18/2021 10/18/2021 10/18/2021 10/19/2021 10/21/2021 10/21/2021 10/21/2021 10/21/2021 10/21/2021 10/21/2021 10/21/2021 10/21/2021 10/21/2021 10/21/2021 10/21/2021 10/21/2021 10/21/2021 10/21/2021 10/21/2021 10/21/2021 10/21/2021 10/21/2021	Payee Name / Description Adrienne Studer Tru Green Uline Shipping Supplies Vallejo Rotary Club Valley Truck & Tractor Co. Adam Brown Horizon Morgan Alarm Co., Inc O'Connor Lumber Pace Supply Co. R & S Erection Of Vallejo, Inc Syar Industries, Inc. All Star Rents Sharee Acosta Dayna Asbury Clark Pest Control Cole Supply Co., Inc. Commercial Pool Systems, Inc	Amount \$50.00 \$265.00 \$672.48 \$450.00 \$1,324.97 \$148.00 \$358.89 \$1,988.25 \$331.64 \$512.67 \$1,183.00 \$483.40 \$10.11 \$50.00 \$98.00 \$135.00
10/18/2021 10/18/2021 10/18/2021 10/18/2021 10/19/2021 10/21/2021 10/21/2021 10/21/2021 10/21/2021 10/21/2021 10/21/2021 10/21/2021 10/21/2021 10/21/2021 10/21/2021 10/21/2021 10/21/2021 10/21/2021 10/21/2021	Tru Green Uline Shipping Supplies Vallejo Rotary Club Valley Truck & Tractor Co. Adam Brown Horizon Morgan Alarm Co., Inc O'Connor Lumber Pace Supply Co. R & S Erection Of Vallejo, Inc Syar Industries, Inc. All Star Rents Sharee Acosta Dayna Asbury Clark Pest Control Cole Supply Co., Inc.	\$265.00 \$672.48 \$450.00 \$1,324.97 \$148.00 \$358.89 \$1,988.25 \$331.64 \$512.67 \$1,183.00 \$483.40 \$10.11 \$50.00 \$98.00
10/18/2021 10/18/2021 10/18/2021 10/19/2021 10/21/2021 10/21/2021 10/21/2021 10/21/2021 10/21/2021 10/21/2021 10/21/2021 10/21/2021 10/21/2021 10/21/2021 10/21/2021 10/21/2021 10/21/2021	Uline Shipping Supplies Vallejo Rotary Club Valley Truck & Tractor Co. Adam Brown Horizon Morgan Alarm Co., Inc O'Connor Lumber Pace Supply Co. R & S Erection Of Vallejo, Inc Syar Industries, Inc. All Star Rents Sharee Acosta Dayna Asbury Clark Pest Control Cole Supply Co., Inc.	\$672.48 \$450.00 \$1,324.97 \$148.00 \$358.89 \$1,988.25 \$331.64 \$512.67 \$1,183.00 \$483.40 \$10.11 \$50.00 \$98.00
10/18/2021 10/18/2021 10/19/2021 10/21/2021 10/21/2021 10/21/2021 10/21/2021 10/21/2021 10/21/2021 10/21/2021 10/21/2021 10/21/2021 10/21/2021 10/21/2021 10/21/2021 10/21/2021	Vallejo Rotary Club Valley Truck & Tractor Co. Adam Brown Horizon Morgan Alarm Co., Inc O'Connor Lumber Pace Supply Co. R & S Erection Of Vallejo, Inc Syar Industries, Inc. All Star Rents Sharee Acosta Dayna Asbury Clark Pest Control Cole Supply Co., Inc.	\$450,00 \$1,324.97 \$148.00 \$358.89 \$1,988.25 \$331.64 \$512.67 \$1,183.00 \$483.40 \$10.11 \$50.00 \$98.00 \$135.00
10/18/2021 10/19/2021 10/21/2021 10/21/2021 10/21/2021 10/21/2021 10/21/2021 10/21/2021 10/21/2021 10/21/2021 10/21/2021 10/21/2021 10/21/2021 10/21/2021 10/21/2021	Valley Truck & Tractor Co. Adam Brown Horizon Morgan Alarm Co., Inc O'Connor Lumber Pace Supply Co. R & S Erection Of Vallejo, Inc Syar Industries, Inc. All Star Rents Sharee Acosta Dayna Asbury Clark Pest Control Cole Supply Co., Inc.	\$1,324.97 \$148.00 \$358.89 \$1,988.25 \$331.64 \$512.67 \$1,183.00 \$483.40 \$10.11 \$50.00 \$98.00 \$135.00
10/19/2021 10/21/2021 10/21/2021 10/21/2021 10/21/2021 10/21/2021 10/21/2021 10/21/2021 10/21/2021 10/21/2021 10/21/2021 10/21/2021 10/21/2021 10/21/2021	Adam Brown Horizon Morgan Alarm Co., Inc O'Connor Lumber Pace Supply Co. R & S Erection Of Vallejo, Inc Syar Industries, Inc. All Star Rents Sharee Acosta Dayna Asbury Clark Pest Control Cole Supply Co., Inc.	\$148.00 \$358.89 \$1,988.25 \$331.64 \$512.67 \$1,183.00 \$483.40 \$10.11 \$50.00 \$98.00 \$135.00
10/21/2021 10/21/2021 10/21/2021 10/21/2021 10/21/2021 10/21/2021 10/21/2021 10/21/2021 10/21/2021 10/21/2021 10/21/2021 10/21/2021 10/21/2021	Horizon Morgan Alarm Co., Inc O'Connor Lumber Pace Supply Co. R & S Erection Of Vallejo, Inc Syar Industries, Inc. All Star Rents Sharee Acosta Dayna Asbury Clark Pest Control Cole Supply Co., Inc.	\$358.89 \$1,988.25 \$331.64 \$512.67 \$1,183.00 \$483.40 \$10.11 \$50.00 \$98.00 \$135.00
10/21/2021 10/21/2021 10/21/2021 10/21/2021 10/21/2021 10/21/2021 10/21/2021 10/21/2021 10/21/2021 10/21/2021 10/21/2021 10/21/2021	Morgan Alarm Co., Inc O'Connor Lumber Pace Supply Co. R & S Erection Of Vallejo, Inc Syar Industries, Inc. All Star Rents Sharee Acosta Dayna Asbury Clark Pest Control Cole Supply Co., Inc.	\$1,988.25 \$331.64 \$512.67 \$1,183.00 \$483.40 \$10.11 \$50.00 \$98.00
10/21/2021 10/21/2021 10/21/2021 10/21/2021 10/21/2021 10/21/2021 10/21/2021 10/21/2021 10/21/2021 10/21/2021 10/21/2021	O'Connor Lumber Pace Supply Co. R & S Erection Of Vallejo, Inc Syar Industries, Inc. All Star Rents Sharee Acosta Dayna Asbury Clark Pest Control Cole Supply Co., Inc.	\$331.64 \$512.67 \$1,183.00 \$483.40 \$10.11 \$50.00 \$98.00 \$135.00
10/21/2021 10/21/2021 10/21/2021 10/21/2021 10/21/2021 10/21/2021 10/21/2021 10/21/2021 10/21/2021 10/21/2021	Pace Supply Co. R & S Erection Of Vallejo, Inc Syar Industries, Inc. All Star Rents Sharee Acosta Dayna Asbury Clark Pest Control Cole Supply Co., Inc.	\$512.67 \$1,183.00 \$483.40 \$10.11 \$50.00 \$98.00 \$135.00
10/21/2021 10/21/2021 10/21/2021 10/21/2021 10/21/2021 10/21/2021 10/21/2021 10/21/2021 10/21/2021	R & S Erection Of Vallejo, Inc Syar Industries, Inc. All Star Rents Sharee Acosta Dayna Asbury Clark Pest Control Cole Supply Co., Inc.	\$1,183.00 \$483.40 \$10.11 \$50.00 \$98.00 \$135.00
10/21/2021 10/21/2021 10/21/2021 10/21/2021 10/21/2021 10/21/2021 10/21/2021 10/21/2021	Syar Industries, Inc. All Star Rents Sharee Acosta Dayna Asbury Clark Pest Control Cole Supply Co., Inc.	\$483.40 \$10.11 \$50.00 \$98.00 \$135.00
10/21/2021 10/21/2021 10/21/2021 10/21/2021 10/21/2021 10/21/2021 10/21/2021	All Star Rents Sharee Acosta Dayna Asbury Clark Pest Control Cole Supply Co., Inc.	\$10.11 \$50.00 \$98.00 \$135.00
10/21/2021 10/21/2021 10/21/2021 10/21/2021 10/21/2021 10/21/2021	Sharee Acosta Dayna Asbury Clark Pest Control Cole Supply Co., Inc.	\$50.00 \$98.00 \$135.00
10/21/2021 10/21/2021 10/21/2021 10/21/2021 10/21/2021	Dayna Asbury Clark Pest Control Cole Supply Co., Inc.	\$98.00 \$135.00
10/21/2021 10/21/2021 10/21/2021 10/21/2021	Clark Pest Control Cole Supply Co., Inc.	\$135.00
10/21/2021 10/21/2021 10/21/2021	Cole Supply Co., Inc.	• • • • • • • • • • • • • • • • • • • •
10/21/2021 10/21/2021	· · ·	· -
10/21/2021	· · ·	\$1,566.35
10/21/2021	Commissional Foot Oystollis, 180	\$1,120.21
10/21/2021	Jasmine Dickerson	\$50,00
	Dog Waste Depot	\$796.17
	•	\$2,000.00
		\$222.00
		\$5,123.30
		\$50.00
	•	\$65.00
		\$25.00
		\$1,815.10
		\$160.00
		\$92.50
		\$267.50
	·	\$331.73
		\$157.50
		\$750.00
		\$42.00
	· · · · · · · · · · · · · · · · · · ·	\$90.00
		\$30.00
10/21/2021	Charles Sivil	\$30.00
10/21/2021	Roberto Torres	\$30.00
10/21/2021	Valerie Velasquez	\$50.00
10/21/2021	Sheri Weir	\$50.00
10/21/2021	Wilcox Robert	\$50.00
10/21/2021	Eliza Yabut	\$30.00
10/21/2021	SEIU LOCAL #1021	\$332.40
10/21/2021	Franchise Tax Board	\$100.00
10/21/2021	IBEW 1245	\$470.93
10/22/2021	James De La Cruz	\$175.00
10/22/2021	Jade C. Litt	\$160.00
10/22/2021		\$80,00
10/22/2021		\$385.00
	·	\$160.00
	·	\$385.00
		\$270.00
	•	\$275.00
	· · · · · · · · · · · · · · · · · · ·	\$160.00 \$460.00
		\$160.00 \$157.34
	10/21/2021 10/21/2021	10/21/2021

Greater Vallejo Recreation District (0GVRD)

Page 4

Bank Code: GEN				
Document Number	Date	Payee Name / Description		Amour
66064	10/25/2021	O'Connor Lumber		\$69.88
66065	10/25/2021	Pace Supply Co.		\$705.3
66066	10/25/2021	Miguel Aguirre		\$421.0
66067	10/25/2021	American Public Works Association		\$247.2
66068	10/25/2021	EZ Tree, Inc.		\$1,235.0
66069	10/25/2021	Obdulia Navarro		\$939.0
66070	10/25/2021	Sherwin-Williams		\$72.9
66071	10/25/2021	The Office City		\$126.8
66072	10/27/2021	PG&E		\$13,651.1
66073	10/27/2021	Comcast		\$505.7
66074	10/27/2021	Favaro, Lavezzo, Gill, Caretti & Heppe		\$3,667.5
66075	10/27/2021	John Leon		\$10.00
66076	10/27/2021	Municipal Resource Group, LLC		\$2,000.00
66077	10/27/2021	Gary Bowers		\$505.9
66078	10/27/2021	Eileen Brown		\$289.0
66079	10/27/2021	Deberah Carey		\$181.4
66080	10/27/2021	Kerry Carmody		\$181.4
66081	10/27/2021	Richard Conzelman		\$744.9
66082	10/27/2021	Jose Famalette		\$181.4
66083	10/27/2021	Patricla Gloyd		\$181.4
66084	10/27/2021	Cynthia Hewitt		\$214.6
66085	10/27/2021	Jerome Lohr		\$269.2
66086	10/27/2021	Prisco Mangiona		\$181.4
66087	10/27/2021	Roger Maryatt		\$181.4
66088	10/27/2021	Jeremias Morgado		\$181.4
66089	10/27/2021	Sidney Nickolas		\$181.4
66090	10/27/2021	Randy Nicks		\$289.0
66091	10/27/2021	Nancy Orliz		\$181.4
66092	10/27/2021	Steve Pressley		\$181.4
66093	10/27/2021	Francis Radziewicz		\$181.4
66094	10/27/2021	Joan Russell		\$181.4
66095	10/27/2021	Anita Sallas		\$204.6
66096	10/27/2021	Barbara Schmidt		\$289.0
66097	10/27/2021	Audrey Tucker		\$181.4
66098	10/27/2021	Adeline Varni		\$181.4
66099	10/28/2021	Bert Williams & Sons Inc		\$78.2
66100	10/28/2021	O'Connor Lumber		\$284.5
66101	10/28/2021	Atkinson, Andelson, Loya Ruud & Ror		\$236.0
66102	10/28/2021	B & G Tires Of Vallejo		\$170.8
66103	10/28/2021	Napa Ford-Lincoln		\$1,005.6
66104	10/29/2021	United States Treasury		\$413.5
00104	10/23/2021	Office Clates Heastly		Ψ-10.0
			Bank Totals	\$179,632.2

Report	Selection	Criteria
--------	-----------	----------

Start
Bank Account: GEN
Date Range: Custom

Item Date: 10/01/2021 Document Number: Start

Payee: Start

End GEN

10/31/2021

End End

Greater Vallejo Recreation District Profit and Loss Statement Colusa Street Property 11/10/2021

				Year ended	June 30,			
	<u>2014</u>	2015	<u>2016</u>	<u>2017</u>	<u>2018</u>	2019	<u>2020</u>	<u>2021</u>
Revenue:								
Battlebots Rent	0.00	0.00	0.00	0.00	27,500.00	66,000.00	66,550.00	69,300.00
Total Revenue	0.00	0.00	0.00	0.00	27,500.00	66,000.00	66,550.00	69,300.00
Expenses:								
Permits	3,656.00	245.13						
Fire Review	253.00							
Floor & Site Plan	5,700.00							
Phase 1 ESA	12,699.55							
CAPRI Insurance	3,000.00	6,000.00	6,000.00	6,000.00	6,000.00	6,000.00	6,000.00	6,000.00
Alarm		377.52	195.66	233.36	240.84	248.69	220.05	234.99
Battlebots reimb.								(191.71)
Clear Sewer Drain								560.00
Building Supplies			34,974.07					
Total Expenses	25,308.55	6,622.65	41,169.73	6,233.36	6,240.84	6,248.69	6,220.05	6,603.28
Net Profit (Loss)	(25,308.55)	(6,622.65)	(41,169.73)	(6,233.36)	21,259.16	59,751.31	60,329.95	62,696.72

Note: Battlebots pays all utilities and property taxes directly, except the alarm, which we pay and then bill them.



TO:

Agenda # 9-B

Date: November 18, 2021

BOARD COMMUNICATION

Board Chairperson and Directors

FROM: Salvador Nuno, Maintenance Superintendent

SUBJECT: Approval to Move Forward with the Vallejo Community Center

Upgrades

BACKGROUND AND DISCUSSION

For the past years staff had been working with PDF designs on the design on upgrades of the ADA and the kitchen at Vallejo Community Center. The plans were submitted and approved by the County, VFWD, and the City. Originally the funds allocated to spend on the kitchen upgrades was for \$200,000. Staff hired a consultant to do an engineer's cost estimate on the plans approved by the City, and the cost estimate came back for \$669,933. We get yearly inspection on the kitchen by the County Heald Department, and in the last inspection done by the County, it was noted that some upgrades to the existing Kitchen such as add ventilation and a hand wash sink were needed; however, the County agreed with us about not doing the work on the existing kitchen, since we were in the process of getting the permits to upgrade the kitchen. If we decided not to move forward with the kitchen upgrades, we would have to do some upgrades to be in compliance with the County on the existing kitchen. We would also have to do ADA upgrades and the electrical service upgrade. The feedback from the community renting the Community Center for their events, is that the existing kitchen is not big enough and is hard to accommodate for large events.

COMMITTEE REVIEW

Staff have discussed these improvements in the Facility committee meetings. The direction from the committee was to get an engineer's cost estimate. The engineer's cost estimate was also presented to the Facility committee meeting.

RECOMMENDATION

Reject the recommendation.

Approve the recommendation.

Do not act on item.

FISCAL IMPACT

The engineer's cost estimate is \$669,933.

ALTERNATIVES CONSIDERED

Make the necessary upgrades on the existing kitchen to comply with the County.

PROPOSED ACTION

Staff recommends approval to move forward with the kitchen, ADA, and electric service upgrades.

DOCUMENTS AVAILABLE FOR REVIEW

Engineer's cost estimate.



Project: GVRD-Community Center Kitchen T.I

Address: 225 Amador Street Vallejo CA. 94590

Date: 8/04/2021

SR# CSI SECTION	MATERIAL DESCRIPTION	QUANTITY	WASTAGE	QTY. W/ WASTAGE	UNIT OF MEASUREMENT		T COST .abor)	UNIT COST (Material)	TOTAL ITEM COST (Material + Labor)	TOTAL TRADE COST
DIV.02		EXIS	STING CONDITIO	N						
1	Remove Existing Counters	20.24	0%	20.24	LF	\$	103.10	\$ 36.09	\$ 2,817.10	
2	Remove Existing Drop Ceiling & Framing Above	92.57	0%	92.57	SF	\$	11.50			
3	Dashed Line Indicates Relocated Existing Ducting	1.73	0%	1.73	LF	\$	56.00			
4	Remove Existing Load Bearing Wall & Replace w/New Beams Per Plan	22.13	10%	24.343	LF	\$	170.00			
5	Remove Existing Non-Load Bearing Wall	20.45	0%	20.45	LF	\$	114.00	\$ 39.90	\$ 3,147.26	
1	Remove Door	4	0%	4	EA	\$	750.00	\$ 262.50	\$ 4,050.00	
6	Remove Existing Windows & Replace w/New Windows Per Plan	8	0%	8	EA	\$	625.00	\$ 218.75	\$ 6,750.00	
7	Remove Flooring	643.65	0%	643.65	SF	\$	17.50	\$ 6.13	\$ 15,206.23	
8	Remove Floor Sink	1	0%	1	EA	\$	400.00	\$ 140.00	\$ 540.00	
9	New Opening in Existing Wall For New Door Location	3.41	0%	3.41	LF	\$	560.00	\$ 196.00	\$ 2,577.96	
10	New Opening in Existing Wall For New Pass-Thru Window	3.43	0%	3.43	LF	\$	575.00	\$ 201.25		
	Site Plan									
	Ramp									
11	(5" Thick) Concrete Ramp	8.42	25%	10.525	CY	\$	660.00	\$ 435.00	\$ 11,524.88	
	Curb									
12	(6" H) Concrete Curb	1.88	25%	2.35	CY	\$	660.00	\$ 440.00	\$ 2,585.00	
	Sidewalk									
13	(4" Thick) Concrete Sidewalk Way (Assumed)	6.02	25%	7.525	CY	\$	660.00	\$ 445.00	\$ 8,315.13	
	Stair									
14	Stair									
	(6" H) Riser (4 EA)	1	20%	1.2	LOC	\$	6,875.00	\$ 1,750.00	\$ 10,350.00	
	(12" W X 5'-0" L) Tread (3 EA)						·			
15	Stair									
	(6" H) Riser (4 EA)	1	20%	1.2	LOC	\$	6,875.00	\$ 1,750.00	\$ 10,350.00	
	(12" W X 7'-8" L) Tread (3 EA)					·	•			
16	(6" Thick) Concrete Landing	3.33	25%	4.1625	CY	\$	770.00	\$ 455.00	\$ 5,099.06	
	Panel				-	•		,	,	
17	New Electrical Service 400A 120/240, 10@	1	0%	1	EA	\$	5,315.00	\$ 1,272.00	\$ 6,587.00	
l	SUB-TOTAL									\$ 99,716.8
DIV.04			METAL							
			WILIAL							
	Hangers	. .	•				2.4.2.2	4	A	
18	"LHA" 210 Hangers	14	0%	14	EA	\$	34.38	\$ 8.90	\$ 605.85	
	Clip		20.1	_	F.	#	26.22	¢ 0.50	4.00.00	
19	W/ECCQ 44	4	0%	4	EA	\$	36.30			
20	A35 Clip	4	0%	4	EA	\$	31.63	\$ 8.95	\$ 162.30	
	Handrail	400.0-		4 :-		.	4.40.00	A 22 ==		
21	(1-1/2" Dia x 36" H) Handrail	160.95	10%	177.045	LF	\$	140.00	\$ 20.70	\$ 28,451.13	
	SUB-TOTAL									\$ 29,402.4

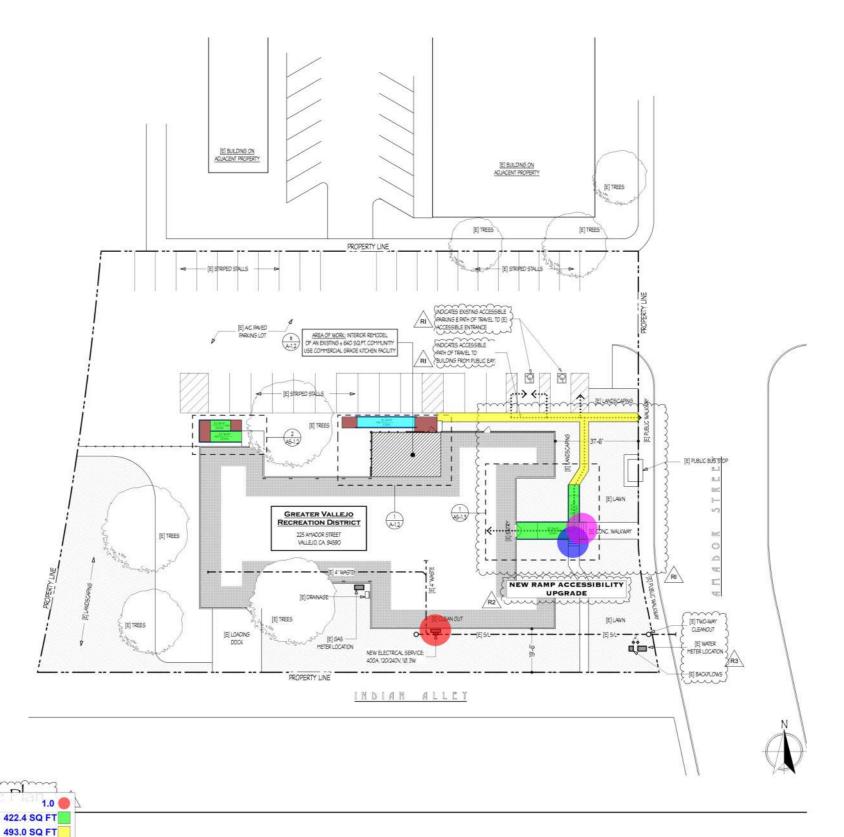
	DIV.06		WOOD PLAS	STIC & COMPOS	ITE						I
22		Hand Rail (36" H) Hand Rail	56.24	10%	61.864	LF	\$	140.00 \$	20.70 \$	9,941.54	
23		Rafter (2x10) Roof Rafter @ 24" O.C. (56 SF)	56	25%	70	SF	\$	38.35 \$	21.78 \$	4,209.10	
		(2x10x8' L) Roof Rafter Post	4	2570	. 0	<u>.</u>	*	30. 33		.,	
24		(4x4X10'-0" H) Post Beam	4	0%	4	EA	\$	232.75 \$	74.60 \$	1,229.40	
25 26		B-1 (2X8X7'-6" L) Wood Beam (Assumed) B-2 (2X10'X10'-1" L) Wood Beam (Assumed)	1 2	20% 20%	1.2 2.4	EA EA	\$ \$	115.50 \$ 161.70 \$	70.00 \$ 140.00 \$	222.60 724.08	
27		Header (2x6x3'-2" L) Wood Header	1	20%	1.2	EA	\$	115.50 \$	140.00 \$	306.60	
28 29		(2x6x2'-0" L) Wood Header (2x6x1'-3" L) Wood Header	1 1	20% 20%	1.2 1.2	EA EA	\$ \$	115.50 \$ 115.50 \$	140.00 \$ 140.00 \$	306.60 306.60	
		SUB-TOTAL								\$	17,246.52
	DIV.07		THERMAL & M	OISTURE PROTEC	CTION						
		Flat Roof (Assumed)									
30 31		EPDM Membrane #15 Felt Paper	56 56	10% 10%	61.6 61.6	SF SF	\$ \$	233.24 \$ 58.80 \$	21.20 \$ 2.05 \$	15,673.50 3,748.36	
32		Insulation	56	10%	61.6	SF	\$	38.00 \$	12.00 \$	3,080.00	
33		(3/4") Plywood Sheathing	56	10%	61.6	SF	\$	59.40 \$	30.00 \$	5,507.04	
		SUB-TOTAL								\$	28,008.90
	DIV.08		0	PENINGS							
34		Door (3'-0" x 7'-0") Single Leaf Door w/Frame	3	0%	3	EA	\$	881.25 \$	1,025.00 \$	5,718.75	
35		Manufacturer: BY COOKSON (OR EQUAL)									
		Model #: 6"x4" (ESC 10/20) (Consult With Owner) Window	2	0%	2	EA	\$	/8/.50 \$	1,340.00 \$	4,255.00	
36		(4'-0" x 4'-6") Single Hung Window w/Frame Hardware	8	0%	8	EA	\$	1,162.50 \$	985.00 \$	17,180.00	
37 38		Door Hardware Window Hardware (If Req'd)	5 8	0% 0%	5 8	EA EA	\$ \$	150.00 \$ 142.50 \$	35.00 \$ 33.00 \$	925.00 1,404.00	
		SUB-TOTAL								\$	29,482.75
	DIV.09		F	INISHES							
		Wall									
39		(2x4) Exterior Wall (2x4x10'-0" H) Wood Stud @ 16" O.C	14	25%	17.5	EA	\$	39.00 \$	59.10 \$	1,716.75	
40		(2X4X10' L) Top & Bottom Plate	6	20%	7.2	EA	\$	60.20 \$	62.76 \$	885.31	
41 42		(3/4") Plywood Sheathing (5/8") Gypsum Board	174 174	20% 20%	208.8 208.8	SF SF	\$ \$	6.40 \$ 5.50 \$	4.50 \$ 2.70 \$	2,275.92 1,712.16	
43		Insulation	174	20%	208.8	SF	\$	2.76 \$	2.49 \$	1,096.20	
44		Sealant	35	20%	42	LF	\$	4.40 \$	2.70 \$	298.20	I

	Flooring									I
45	(6" SQ.) Floor Tile Color: OTO5-Adobe Brown	724.05	25%	905.0625	SF	\$	15.00 \$	19.50 \$	31,224.66	
46	Manufacturer: DALTILE Ceiling (5/8") Gypsum Board Ceiling w/ Paint Finish Base	50.73	10%	55.803	SF	\$	14.50 \$	4.50 \$	1,060.26	
47	(6" High) Coved Base Tile Color: OTO5-Adobe Brown Manufacturer: DALTILE Wall Finish	127.23	10%	139.953	LF	\$	16.25 \$	10.08 \$	3,684.96	
48	Wall Paint Semi- Gloss (Consult w/Client For Finish) Color: White Manufacturer: KELLEY MOORE	1424.2	10%	1566.62	SF	\$	7.50 \$	7.50 \$	23,499.30	
49	Ceiling Paint Semi- Gloss (Consult w/Client For Finish) Color: White Manufacturer: KELLEY MOORE	723.11	10%	795.421	SF	\$	3.40 \$	1.75 \$	4,096.42	
	SUB-TOTAL									\$ 71,550.14
DIV.10		SP	ECIALTY							
50	Sign Tactile Sign	3	0%	3	EA	\$	880.00 \$	396.00 \$	3,828.00	
51	Splash Back	1	0%	1	EA	\$	2,133.33 \$	2,773.33 \$	4,906.67	
52	Backsplash (80" High x 192" Long) จ.จ หลักน จากห Manufacturer: LAMBERTSON IND.			•						
52	Model #: HS1816 напа зоар Dispenser	1	0%	1	EA	\$	128.00 \$	1,528.00 \$	1,656.00	
53	Manufacturer: BOBRICK Model #: B-2111	1	0%	1	EA	\$	175.00 \$	728.00 \$	903.00	
54	Millwork Custom Counter									
	Manufacturer: CORIAN TOP S.S SHELVES Model #: Field-Built	1	0%	1	EA	\$	672.00 \$	2,100.00 \$	2,772.00	
55	Customer Counter									
	Manufacturer: CORIAN TOP Model #: Field-Built /2 wire Snewing	1	0%	1	EA	\$	621.60 \$	2,100.00 \$	2,721.60	
56	Manufacturer: REGENCY	1	0%	1	EA	\$	465.50 \$	944.00 \$	1,409.50	
57	Model #: 460EC3072 bu vvire (4-11er) Sneiving									
	Manufacturer: REFENCY Model #: 460EC2460	1	0%	1	EA	\$	427.50 \$	832.00 \$	1,259.50	
58	46 vvire (4-11er) Sneiving Manufacturer: REGENCY	1	0%	1	EA	\$	380.00 \$	760.00 \$	1,140.00	
59	Model #: 460EC2448 46 wire (4-11er) sneiving	·	2.0	·	_, .	4		1 2 3.00 φ	.,3.30	
	Manufacturer: REGENCY Model #: 460EC2448	1	0%	1	EA	\$	380.00 \$	760.00 \$	1,140.00	
60	(40°X3U°) Stainless Steel Table									
ı	Manufacturer: REGENCY	1	0%	1	EA	\$	380.00 \$	2,800.00 \$	3,180.00	

	(yo xau) Stainiess Steel Table									
61	Manufacturer: REGENCY	2	00/	2	ГΛ	¢	200.00 4	2 000 00	¢ 0.200.00	
	Model #: 600TSSB3096S	2	0%	2	EA	\$	380.00 \$	3,800.00	\$ 8,360.00	
62	(/2 X3U) Stainless Steel Table									
	Manufacturer: REGENCY	2	0%	2	EA	\$	380.00 \$	3,400.00	\$ 7,560.00	
63	Model #: 600TSSB3072S (4 Lr.) Stainless Steel Table									
65	Manufacturer: REGENCY	1	0%	1	EA	\$	380.00 \$	3,480.00	\$ 3,860.00	
	Model #: 48" x 30"							•		
l I	SUB-TOTAL									\$ 44,696.27
DIV.11		EQ	UIPMENT							
64	(15°-0° L) S.S Exnaust Hood Manufacturer: CAPTIVE-AIR		22/							
	Model #: 5424ND-2WI-PSP-FB	1	0%	1	EA	\$	2,500.00 \$	2,760.00	\$ 5,260.00	
65	exnaust Hood Ansii System									
	Manufacturer: CAPTIVE-AIR	1	0%	1	EA	\$	1,060.00 \$	2,664.00	\$ 3,724.00	
66	Model #: 4224VHB-G (2'-6" x 2'-6") Trash Can	2	0%	2	EA	\$	- 9	105.00	\$ 210.00	
67	48 кетпдегатог	۷	076	۷	LA	φ	- 1	, 105.00	Ψ 210.00	
	Manufacturer: EVEREST	1	0%	1	EA	\$	850.00 \$	6,084.00	\$ 6,934.00	
68	Model #: ESR2									
08	Manufacturer: AVANTCO OR SIMULAR	1	0%	1	EA	\$	630.00 \$	2,040.00	\$ 2,670.00	
	Model #: 194BIN23022 / 194MC35022HA water Heater									
69	Manufacturer: AMERICAN STANDARD	1	0%	1	EA	\$	1,518.00 \$	1,306.00	\$ 2,824.00	
70	Model #: D-80-125-AS (ου,υυυ Βιυ 9 χος.ς/ χ41.5ο) Convection Oven	ı	076	· ·	LA	Ф	1,510.00 4	1,300.00	2,024.00	
70	Manufacturer: BAKERS PRIDE	1	0%	1	EA	\$	680.00 \$	4,940.00	\$ 5,620.00	
	Model #: BCO-G1						,	,-	,	
71	Manufacturer: COOKING PERFORMANCE GROUP									
	Model #: 351S60L	1	0%	1	EA	\$	850.00 \$	3,954.00	\$ 4,804.00	
	Heavy Duty Range 360,000 BTU									
72	Manufacturer: COOKING PERFORMANCE GROUP									
	Model #: 351GTCPG6ONL	1	0%	1	EA	\$	895.00 \$	5,352.00	\$ 6,247.00	
	Heavy Duty Range 360,000 BTU									
'	SUB-TOTAL									\$ 38,293.00
DIV.22		וח	UMBING							
		PL	DIVIDING							
	Water Plan									
73	Hot Water Pipe (3/4" Dia) Hot Water Pipe	61.19	10%	67.309	LF	\$	6.25	5 4.05	\$ 693.28	
/3	Cold Water Pipe	01.13	1070	01.303	LF	Ф	0.23	4. 03	ψ 033.20	
74	(3/4" Dia) Cold-Water Pipe	78.36	10%	86.196	LF	\$	6.25	8.10		
75	(1/2" Dia) Water Pipe Line Gas Line Plan	14.31	10%	15.741	LF	\$	6.75	8.25	\$ 236.12	
76	(1.5" Dia) Gas Pipe Line Waste Line Plan	35.68	10%	39.248	LF	\$	11.00	12.90	\$ 938.03	
77	(2" Dia) Sewer Pipe Line	79.06	10%	86.966	LF	\$	14.00			
78	(1/2" Dia) Trap Premier Lines To Floor Plan	7.5	10%	8.25	LF	\$	11.00	6.36	\$ 143.22	
79	(1-1/2" Dia) Sewer Pipe	20.11	10%	22.121	LF	\$	10.20	7.05	\$ 381.59	

90	(1-1/2" Dia) VTR	30	10%	33	LF	\$	6.08 \$	5.55	\$ 383.63	I
80	Others	30	10%	33	LF	Þ	0.00 \$	5.55	\$ 505.05	
81	Provide 3/4" Relief to P-8 Maintain 1" AIR Gap From Water Heater	3.66	10%	4.026	LF	\$	12.10 \$	6.90		
82	Backflow Preventer	1	0%	1 1	EA	\$	522.00 \$	708.00		
83 84	Hot-IN Connection Zurn XT-18 Thermal Expansion Tank at Cold Water Inlet Side	! 1	0% 0%	l 1	EA EA	\$	672.00 \$ 630.00 \$	660.00 1,062.00		
85	POC-Point of Connection	1	0%	1	EA	\$ \$	708.00 \$	708.00		
86	Provide Temperature Limiting Device @ Hand & Prep. Sink Set to Max 108 Degree	1	0%	1	EA	\$	672.00 \$	440.00		
87	Install Automatic Shut Off Valve Controlled By Hood Fire Extinguishing System	1	0%	1	EA	\$	648.00 \$	708.00		
88	Valve Clean Out	2	0%	2	EA	\$	810.00 \$	354.00	\$ 2,328.00	
89	Clean Out	1	0%	1	EA	\$	510.00 \$	220.00		
90	(1'-0" x 1'-0") Floor Sink	3	0%	3	EA	\$	672.00 \$		•	
91 92	Floor Drain w/Trap Primer 5.5 Prep Sink	2	0%	2	EA	\$	648.00 \$	444.00	\$ 2,184.00	
	Manufacturer: LAMBERTSON ND.	1	0%	1	EA	\$	192.00 \$	1,146.00	\$ 1,338.00	
93	Model #: SS-1-LN-18LD18 Janitors Mop Sink									
	Manufacturer: REGENCY	1	0%	1	EA	\$	228.00 \$	906.00	\$ 1,134.00	
	Model #: 600SM16206 Corner 3-Comp Sink									
94	Manufacturer: REGENCY	1	00/	1	ГΛ	¢	460.00 ¢	750.00	t 1 210 00	
	Model #: 600S3181818C	ı	0%	ı	EA	\$	468.00 \$	750.00	\$ 1,218.00	
1 '	SUB-TOTAL									\$ 28,599.18
	30B-101AL									\$ 20,399.10
DIV.23		М	IECHANICAL							
95										
95	Make-up AIR (10" Dia) Supply Ducting Location to New Hood Per Mechanical	1.27	0%	1.27	LF	\$	56.10 \$	45.00	\$ 128.40	
96	Make-up AIR (10" Dia) Supply Ducting Location to New Hood Per Mechanical Indicates (12"x16"x16 GA) GALV. MTL Welded Duct up to Exhaust Fan w/Min 1	44 -	00/	44.5		.	5 7 00 #	47.50	t 1004.75	
	Hour Fire Wrap	11.5	0%	11.5	LF	\$	57.00 \$	47.50	\$ 1,201.75	
	Others									
97	Exhaust Fan	1	0%	1	EA	\$	4.98 \$			
98	(Makeup AIR Unit A2-20D By Captive ire-Refer to Mech Shts	1	0%	1	EA		7,554.00 \$	3,172.00		
99 100	Exhaust Hood By Captive ire-Refer to Mech Sheets Relocate Existing Supply Register	l 1	0% 0%	1 1	EA EA	\$ \$	1,500.00 \$ 270.00 \$	690.00 729.00		
100	Relocate Existing Supply Register	ı	076	1	LA	Ф	270.00 \$	729.00	\$ 999.00	
	SUB-TOTAL									\$ 15,251.18
		E	ELECTRICAL							
101	Electrical Service: 400A, 120/240V, 1 Dia, 3W	1	0%	1	EA	ď	3,189.00 \$	4,240.00	\$ 7,429.00	
	Panel	1								
102	PNL-K Electrical Panel Electrical Power Plan	1	0%	1	EA	\$	1,272.00 \$	2,615.00		
103 104	Ground Fault Inlet	11	0%	11	EA	\$	324.00 \$	433.00	\$ 8,327.00	
	Model #: DU85HFA	4	0%	4	EA	\$	448.00 \$	500.00	\$ 3,792.00	
	CFM: 1800	7	0 /0	4	LA	ф	тт 0.00 ֆ	500.00	ψ 3,132.00	
	HP: 0.750									
105	Lighting									
103	Recessed 6" Down light. LED w/ 0-10V Dimming. Lamp Shall Be Shatter-Proof	9	0%	9	EA	\$	138.00 \$	246.00	\$ 3,456.00	
	Manufacturer: LITHONIA LDN6 SERIES	3	070	,	L/ \	Ψ	. эо.оо ф	£ 70.00	5,750.00	
106	Surface Mounted LED (2'x4') Light Fixture w/ 0-10V Dimming	5	0%	5	EA	\$	213.00 \$	248.00	\$ 2,305.00	
	Manufacturer: LITHONIA 2ACLX4 40L	3	U%	Э	EA	Ф	4 ان.ci	∠ 4 0.UU	φ 2,5U5.UU	

	LED Exit Sign & Emergency Light Combination w/ 90-Minute Battery Backup Manufacturer: LITHONIA LIGHTING ECR SERIES	3	0%	3	EA	\$	340	0.00 \$	225.00	\$	1,695.00	
108	Wall Mounted On/Off Switch w/ Raise Lower Dimming Control	2	0%	2	EA	\$	432	2.00 \$	5.50	\$	875.00	
109	Ceiling Mounted Dual Technology Motion Sensor Roof	3	0%	3	EA	\$		3.00 \$			1,381.50	
110	Weather Proof Outlet	1	0%	1	EA	\$	448	3.00 \$			485.04	
111 112	Motor Finished & (Install By Other)	2	0%	2	EA	\$		- \$	500.00	\$	1,000.00	
	Model: A2-20D	1	00/	1	ГΛ	¢	440	. nn d	0.01.00	¢	1 200 00	
	HP: 3000	ı	0%	I	EA	\$	448	3.00 \$	861.00	\$	1,309.00	
113	1360 RPM											
113	Model #: DU85HFA											
	CFM: 1800	1	0%	1	EA	\$	432	2.00 \$	250.00	\$	682.00	
	HP: 0.750											
114	3#12,1#12G,1 /2"C To Control Panel	1	0%	1	EA	\$		3.00 \$	2,250.00		3,458.00	
115	3#10,1#10G,3 /4"C To Control Panel	1	0%	1	EA	\$.00 \$	2,125.00		3,125.00	
116	Disconnect Switch	2	0%	2	EA	\$		3.00 \$	35.00		966.00	
117	Allowances For Electrical Wiring & Conduits	1	0%	1	LS	\$	3,200).00 \$	-	\$	3,200.00	
'	SUB-TOTAL											\$ 47,372.54
SUB TO	TAL											\$ 449,620
OVERHE	EAD	18%										\$ 80,932
INSURAN	NCE	4%										\$ 17,985
PROFI	ІТ	12%										\$ 53,954
CONTING	ENCY	15%										\$ 67,443
TOTAL E	BID											\$ 669,933





4171 Suison Valley Road S v i t e C Fairlield. CA 94534 707.864.6986 Fax 864.6983 www.PDFDesigns.com

Revisions RT PLAN CHECK REV 11/13/1

R2 PLAN CHECK REV 01/06 PLAN CHECK REV 02/20 RA CLIENT REV 03/12/21

GVRD - Community Center Kitchen T.I. For: The Greater Vallejo Recreational District 225 Amador Street Vallejo Ca. 94590







New Electrical Service 400A 120/240, 10@

1.0

1.0

132.5 SQ FT

180.1 SQ FT 161.0 FT

204.0 FT

Concrete Ramp

Concrete Ramp

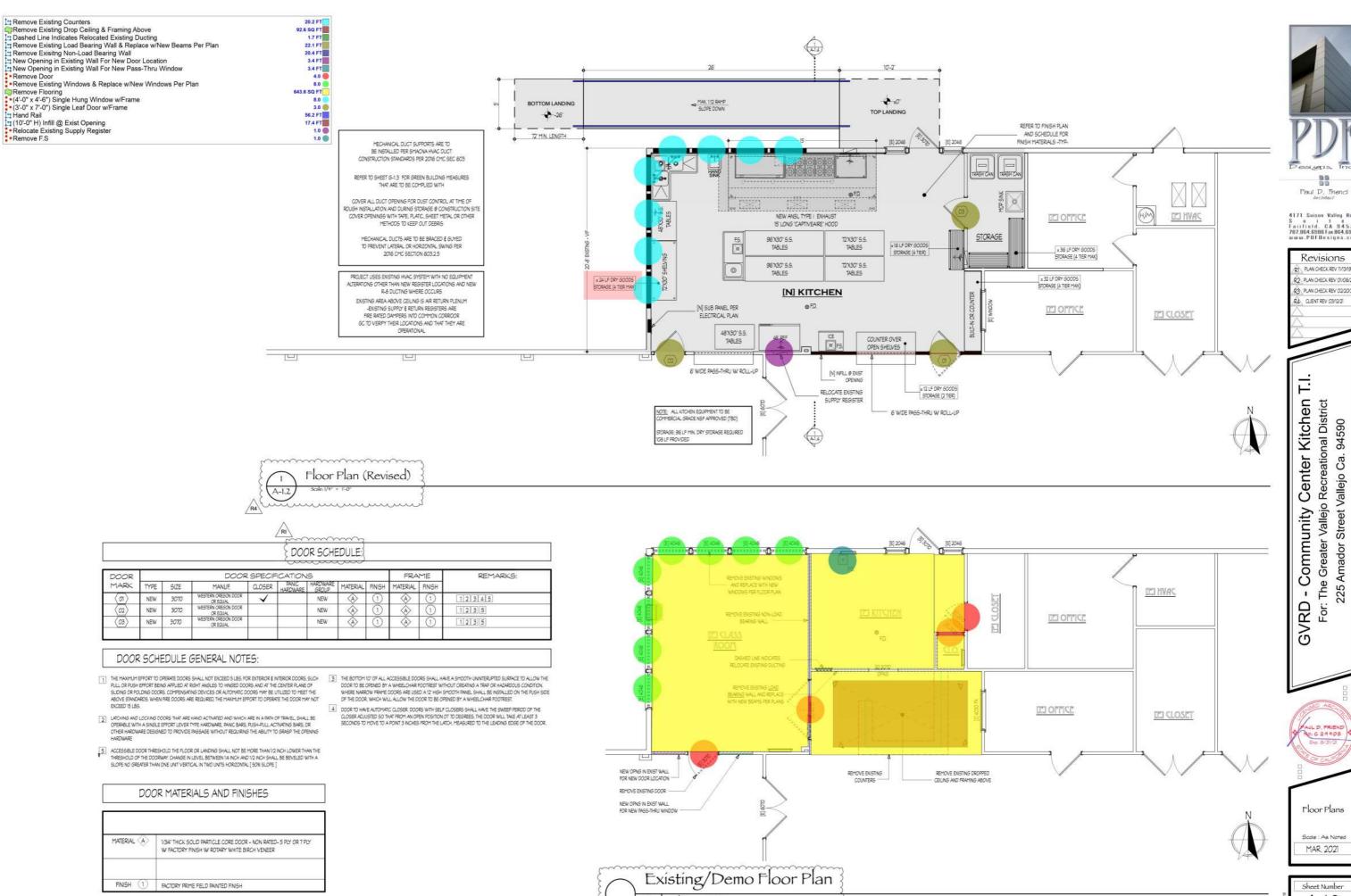
Concrete Landing

1 (1 1/2" Dia x 36" H) Handrail

1 (4" H) Concrete Curb

Sidewalk Way

Stair



4171 Suison Valley Road S v i 1 e C Fairfield CA 94534 707.864.6986 Fax 864.6983 www.PDFDesigns.com

Revisions PLAN CHECK REV 11/13 R2 PLAN CHECK REV 01/06 PLAN CHECK REV 02/20 RA CLIENT REV 03/12/21

Necreational District Vallejo Ca. 94590 The Greater Vallejo 225 Amador For:

Street Vallejo

Floor Plans Scale: As Noted MAR. 2021

A-1.2

INTERIOR FINISH SCHEDULE:

FINISH	LOCATION	MANUFACTURER	TYPE	COLOR	SIZE	REMARKS:
F-1	FLOOR	DALTILE	QUARRY	OTO5 - AOOBE BROWN	6° 5Q.	R.OOR TILE
B-1	BASE BD	DALTILE	QUARRY	OTO5 - ADOBE BROWN	6' TALL	COVED BASE TILE
W-1	WALL	MARLITE	COMM. GRADE FRP WALL PANELS STAINLESS STEEL WALL	BRIGHT WHITE	48° MIN.	48" TALL OR 12" ABOVE TALLEST PLUMBING FIXTURE WHICH EVER IS GREATER. ALUM TORBOT C-CHANNEL SEALED TO COVE BASE AND WALL FINSH - TYP.
W-2	WALL	T.B.D.	STAINLESS STEEL WALL PANELING (FULL HEIGHT)	STAINLESS	FULL HT.	OUSTOM RELD-BUILT
P-1	WALL PAINT	KELLEY MOORE	PAINT	WHITE	CONT.	SEMI-GLOSS (CONSULT WITH CLIENT FOR FINISH)
C-1	CLG PAINT	KELLEY MOORE	PAINT	WHITE	CONT.	SEMI-GLOSS (CONSULT WITH CLIENT FOR FINISH)
S-1	SURFACE	T.B.D.	COUNTER		CONT.	STAINLESS STEEL COUNTER TOP
5-2	SURFACE	STAINLESS STEEL	SHELVES	T.B.D	T.B.D	

AREAS MARKED 'NIC' (NOT IN CONTRACT) ARE EXCLUDED FROM THE SCOPE OF

- ORK.
 PROVIDE ROOM FINISHES AS FOLLOWS:
 FLOORING F-1,F-2,F-3
 PARTITIONS SAINT S-1
 CEILING /SOFFITS PAINT C-1
 WALL BASE BASE B-1, B-2

- U. Well, does does be 16.2 E. COUNTEROP CT-1
 F. CABNET CB-1
 3. THE PINSH PLANS NOICATE THE TYPES AND EXTENTS OF FINISHES, REFER TO THE PROJECT E MANUFACTURES MANUALS FOR ADDITIONAL INFORMATION, INCLUDING SURFACE PREPARATION AND INSTALLATION INSTRUCTIONS.
- 4. NOTIFY THE ARCHITECT IMMEDIATELY OF CONFLICTING CONDITIONS PRIOR TO AND DURING CONSTRUCTION. PROCEED WITH WORK ONLY AFTER THE DISCREPANCES HAVE BEEN RESOLVED.
- 5. PATCH AND REPAIR AREAS AFFECTED BY DEMOLITION WORK, COLOR AND FINISH TO MATCH ADJACENT SURFACES, UNLESS OTHERWISE NOTED.
- 6, PROVICE CUSTOM CABINETS WITH PLASTIC LAMINATE FINISH, TYPICAL, UON. PROVICE WHITE MELAMINE RINISH ON CABINET INTERIORS, UNLESS OTHERWISE NOTED, SUBMIT SAMPLES.
- 7. LEVEL THE FLOOR SLAB AS REQUIRED FOR INSTALLATION OF SCHEDULED FLOOR
- 8. FINISH DOORS ON SIX SIDES.
- 9. AT DOOR OPENINGS, LOCATE TRANSITION OF FLOORING UNDER THE CENTER OF DOOR IN THE CLOSED POSITION, SUCH THAT THERE ARE NO VIGIBLE FINISH TRANSITIONS PEEKING THROUGH FROM UNDER THE DOOR.

- 10. WHERE FLOORING TRANSITION OCCURS AT CAGED OPENINGS, LOCATE TRANSITION AT INSIDE FACE OF OPENING, UNLESS OTHERWISE NOTED.
- 11. PROVICE REDUCER STRIP WHERE DISSIMLAR FLOOR SURFACES MEET, COLOR TO MATCH WALL BASE IN ROOM, UNLESS OTHERWISE NOTED.
- 12. WHERE A ROOM OR AREA IS SCHEDULED TO HAVE TILES ON PARTITIONS, BASE AND FLOOR, ALISM VERTICAL JOINTS ON WALLS WITH FLOORING AND BASE JOINTS, UNLESS OTHERWISE NOTED.
- 13. LAY TILES WITH START POINTS AT CENTER OF THE ROOM BOTH WAYS, WITH NO TILES AT THE PERIMETER TO BE LESS THAN HAUF THE WIDTH OF THE TILE,
- UNLESS OTHERWISE NOTED. 14, LAY CARPET IN OPEN AREAS IN THE SAME DIRECTION, TYPICAL, U.O.N. PATTERN DEVIATION (ASKEWED) IS NOT TO EXCEED 14" IN 12-0" UPON
- COMPLETION OF INSTALLATION.
- 16. PROVIDE STRAIGHT RESILIENT BASE AT CARPET FLOORING AND COVE BASE AT RESILIENT FLOORING, UNLESS OTHERWISE NOTED.
- 17, PROVIDE RESILIENT BASE FROM A CONTINUOUS ROLL.

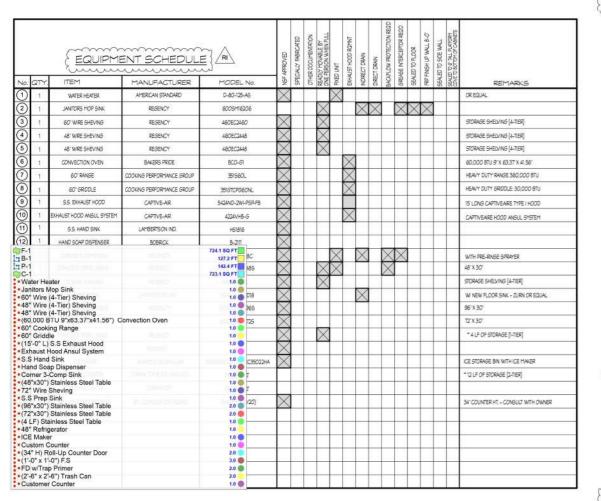
15. FABRICATE CARPET FROM A SINGLE DYE LOT.

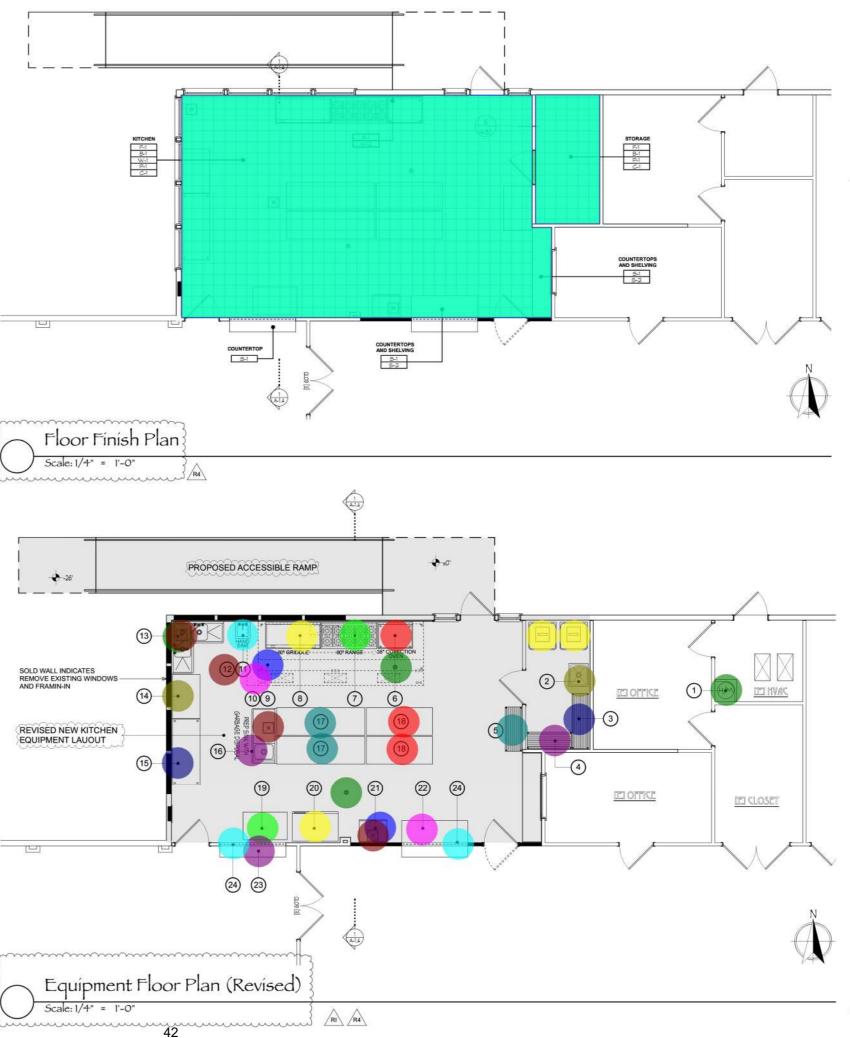
- 18. REMOVE SPLATTERED PAINT AND CLEAN DIRT FROM WINDOW & TRIM
- 19. PAINT NEW AND EXISTING GYPSUM BD PARTITIONS AND WALLS IN LEVEL 4 PAINT FINISH, UNLESS OTHERWISE NOTED.
- 20. RANT FIRE EXTINGUISHER CABINETS WITH TWO (2) COATS OF SEMI-GLOSS PAINT TO MATCH COLOR OF ADJACENT PARTITION.

- 2. PAINT ACCESS DOORS! PANELS AND BOXES TO MATCH COLOR OF ADJACENT WALL/ CEILING SURFACES, UNLESS OTHERWISE NOTED.
- 22. PAINT GYPSUM BOARD CELINGS WITH FLAT FINISH, U.N.O.
- 23. PLASTIC LAMINATE FINISH ON CUSTOM CABINETS TO COMPLY WITH AMI STANDARDS FOR CUSTOM GRADE FABRICATION.
- 24, DO NOT SCALE THE DRAWINGS, CONDUCT SITE VISITS TO VERIFI PROJECT CONDITIONS AND TO DETERMINE QUANTITIES REQUIRED TO COMPLETE THE WORK.
- 25. CLEANING AND RETOUCHING
- A CLEAN UP AS WORK PROGRESSES. AT COMPLETION OF PAINTING, REMOVE PAINT
- MATERIALS AND EQUIPMENT, REMOVE PAINT SPOTS AND CLEAN AREAS
- I FRANCIONES.

 B. REDUCH OR REFINISH PAINTED SURFACES DAMASED BY NEW WORK.
 C. IN AREAS WHERE THE STRUCTURE IS EXPOSED (NO CEILING), PAINT STRUCTURAL.

 MEMBERS, INCLUDING THE UNDERSIDE OF CONCRETE OR METAL.
- ECKING, EXPOSED PING AND SIMILAR ELEMENTS, PAINT COLOR AS SCHEDULED.
- 26. INTERIOR FINISHES TO COMPLY WITH THE ALLOWABLE COMBUSTIBLE MATERIALIST AND INSTILLATION FER CBC. INTERIOR WALL PINISHES TO COMPLY WITH CLASSIFICATIONS LISTED IN THE CBC FOR FLAME SPREAD AND SMOKE-DEVELOPED.







4171 Suison Valley Road S v i 1 e C Fairfield CA 94534 707.864.6986 Fax 864.6983 www.PDFDesigns.com

Revisions PLAN CHECK REV 11/13 R2 PLAN CHECK REV 01/06 PLAN CHECK REV 02/20 RA CLIENT REV 03/12/21

Center Kitchen 7 Recreational District Vallejo Ca. 94590 Center Vallejo Community Greater \ The

VRD

Ö

For:

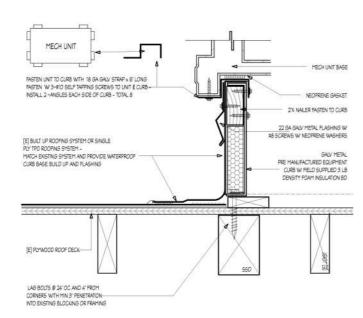
Street

225 Amador

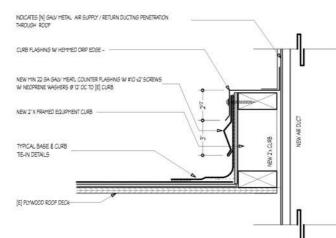
Equipment Pla & Schedule

Scale: As Noted MAR. 2021

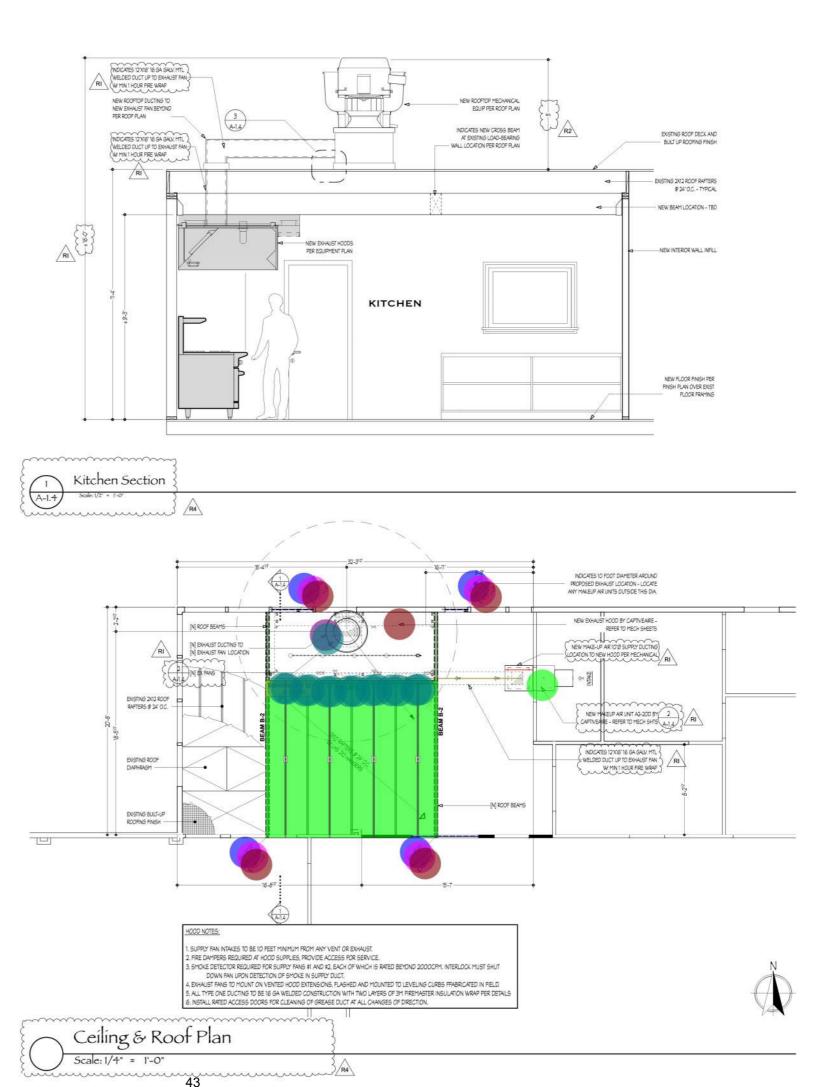
Sheet Number A-1.3













4171 Suison Valley Road S v i 1 e C Fairfield CA 94534 707.864.6986 Fax 864.6983 www.PDFDesigns.com

Revisions
PLAN CHECK REV 11/3/19
REV. PLAN CHECK REV 01/06/2
REV. CLENT REV. 03/12/21

strict ...

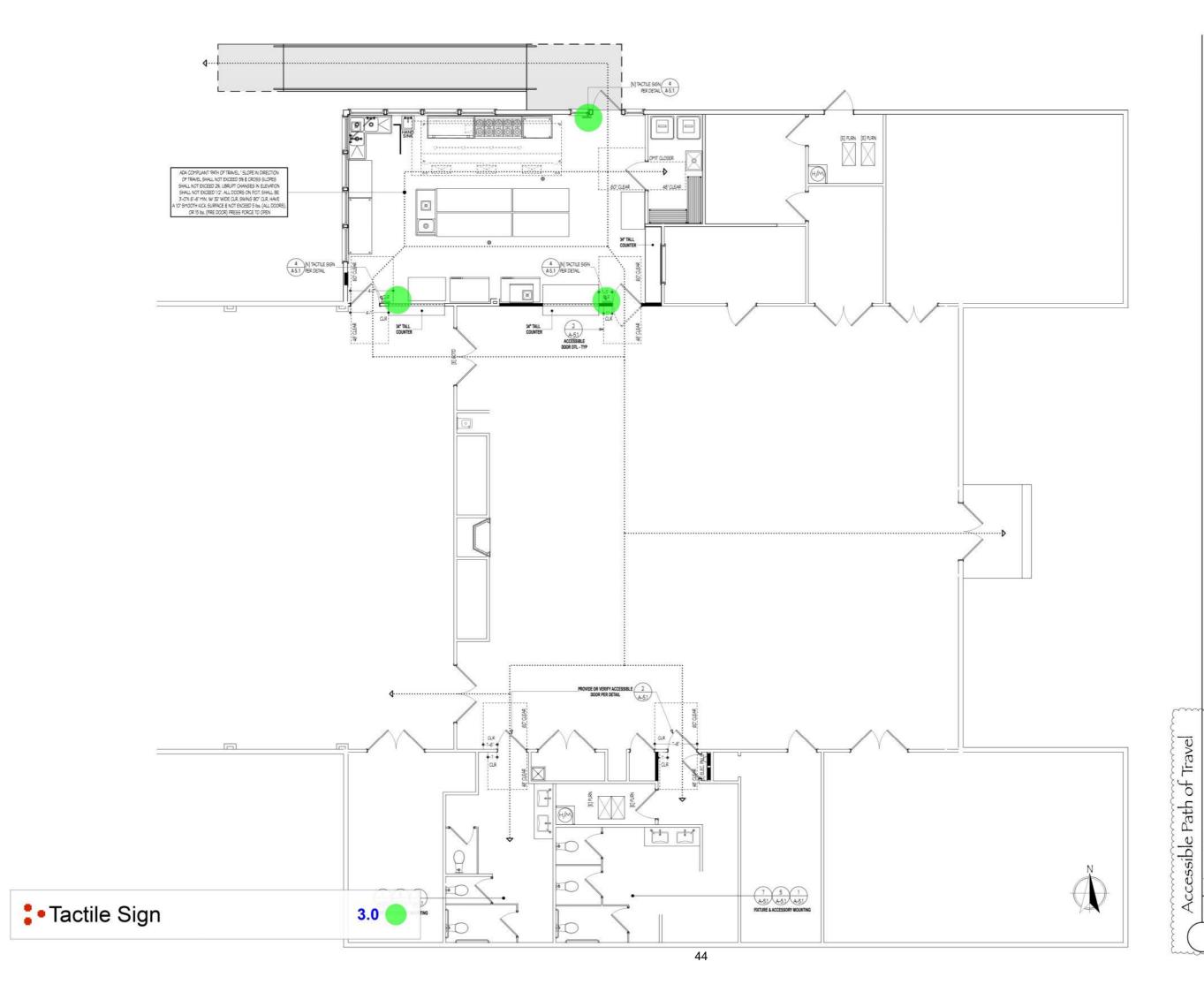
GVRD - Community Center Kitchen
For: The Greater Vallejo Recreational District
225 Amador Street Vallejo Ca. 94590

AUL D. FRIEND

Ceiling & Roof Plan

Scale: As Noted MAR, 2021

Sheet Number
A-1.4
13 of 30





4171 Suison Valley Road S v i t e C Fairlield. CA 94534 707.864.6986 Fax 864.6983 www.PDFDesigns.com

Revisions PLAN CHECK REV 11/13/1 R2 PLAN CHECK REV 01/06 PLAN CHECK REV 02/20 RA CLIENT REV 03/12/21

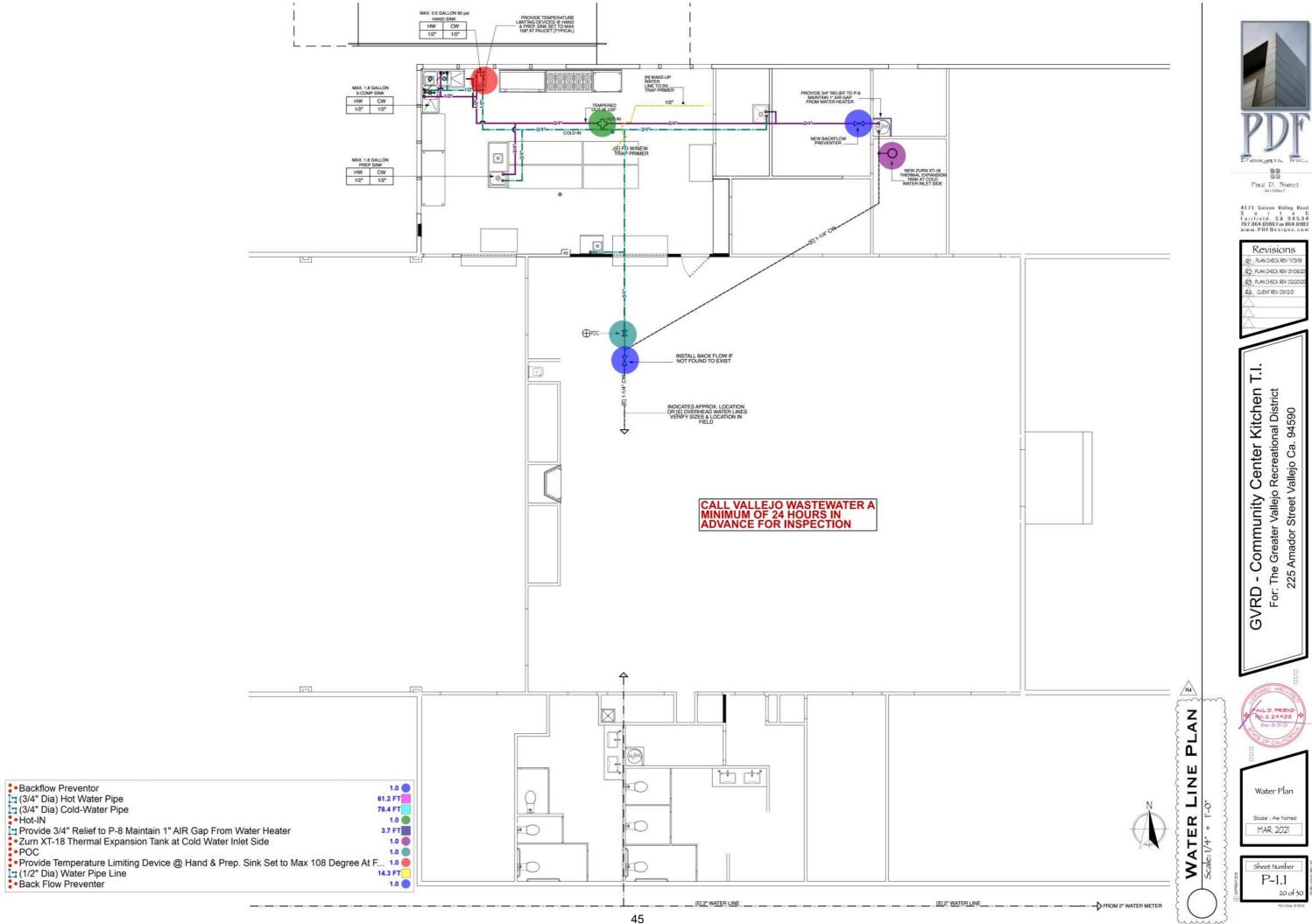
GVRD - Community Center Kitchen T.I. For: The Greater Vallejo Recreational District 225 Amador Street Vallejo Ca. 94590

RI

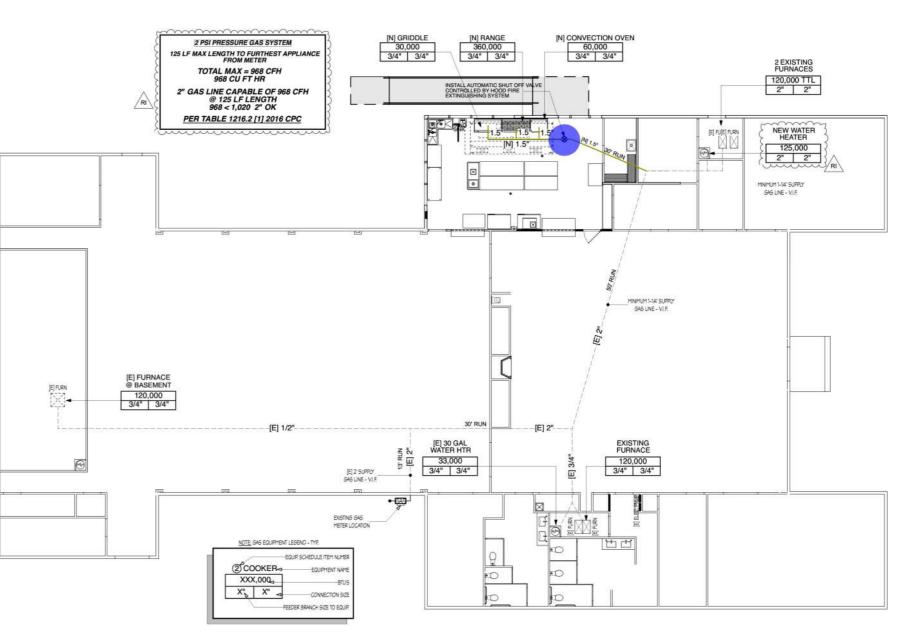
Accessible Path of Travel Scale: As Noted

Sheet Number A-1.5

MAR. 2021















4171 Suison Valley Road S v i t e C Fairlield. CA 94534 707.864.6986 Fax 864.6983 www.PDFDesigns.com

Revisions

PLAN CHECK REV 11/13/ PLAN CHECK REV 01/06 PLAN CHECK REV 02/20 RA CLIENT REV 03/12/21

GVRD - Community Center Kitchen T.I. For: The Greater Vallejo Recreational District 225 Amador Street Vallejo Ca. 94590

Gas Line Plan Scale: As Noted MAR. 2021

Sheet Number P-1.2

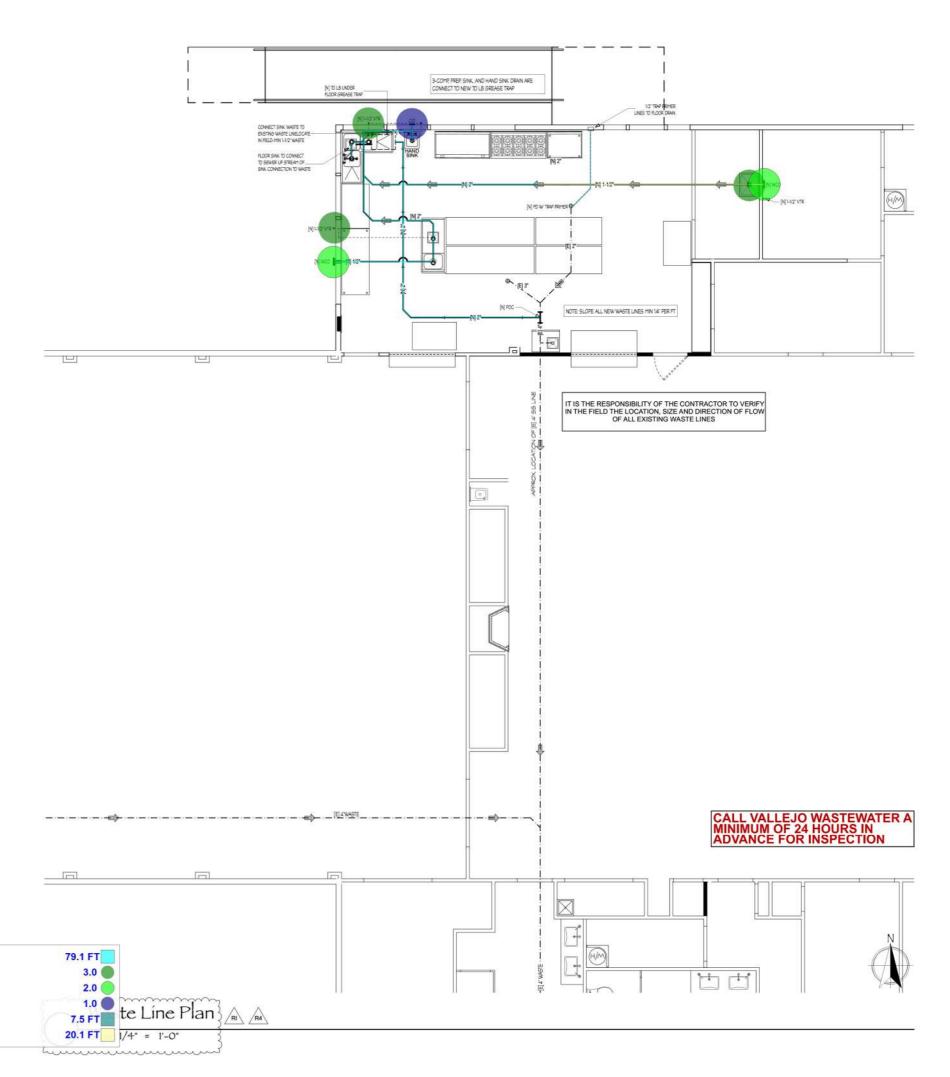


(70 LBS) GREASE INTERCEPTOR

Water Meter Data Card Project No.: Water Meter Address Building or Project Address 1/2* 4.0 4.0 ental Unit, cuspidor 1/2* 0.5 0.5 0.75 1/2* 2.5 2.5 ose Bib, each additiona awn Sprinkler, each head fobile Home, each (Minimu 1.0 1.0 lar Sink inic Faucet Sink inic Flushometer Vs ith or without faucet - 8.0 rvice Sink or Mop Bas rinal, 1.0 GPF Flusho rinal, greater than 1.0 GPF Flush V. 3/4 4.0 5.0 6.0 1/2" 2.0 2.0 3.0 3/4" - 4.0 -1/2" 2.5 2.5 3.5 1/2" 2.5 2.5 3.5 Vtr Closet, 1.6 GPF Gravity Tank 1° 5.0 5.0 8.0 1/2° 3.0 5.5 7.0 Vtr Closet, 1.6 GPF Flushomtr Valve Wtr Closet, >1.6 GPF Flushomtr Valve 1* 7.0 8.0 10.0 55.5

PER TABLE 610.3 2016 CPC 2" METER AND 2" BUILDING SUPPLY LINE W/ > 60 PSI -180 MAX LENGTH = 370 FIXTURE UNITS > PROPOSED 57 UNITS

(2" Dia) Sewer Pipe Line (1-1/2" Dia) VTR Valve Clean Out Clean Out 1 (1/2" Dia) Trap Preimer Lines To Floor Plan 1 (1-1/2" Dia) Sewer Pipe





4171 Suison Valley Road S v i 1 e C Fairfield CA 94534 707.864.6986 Fax 864.6983 www.PDFDesigns.com

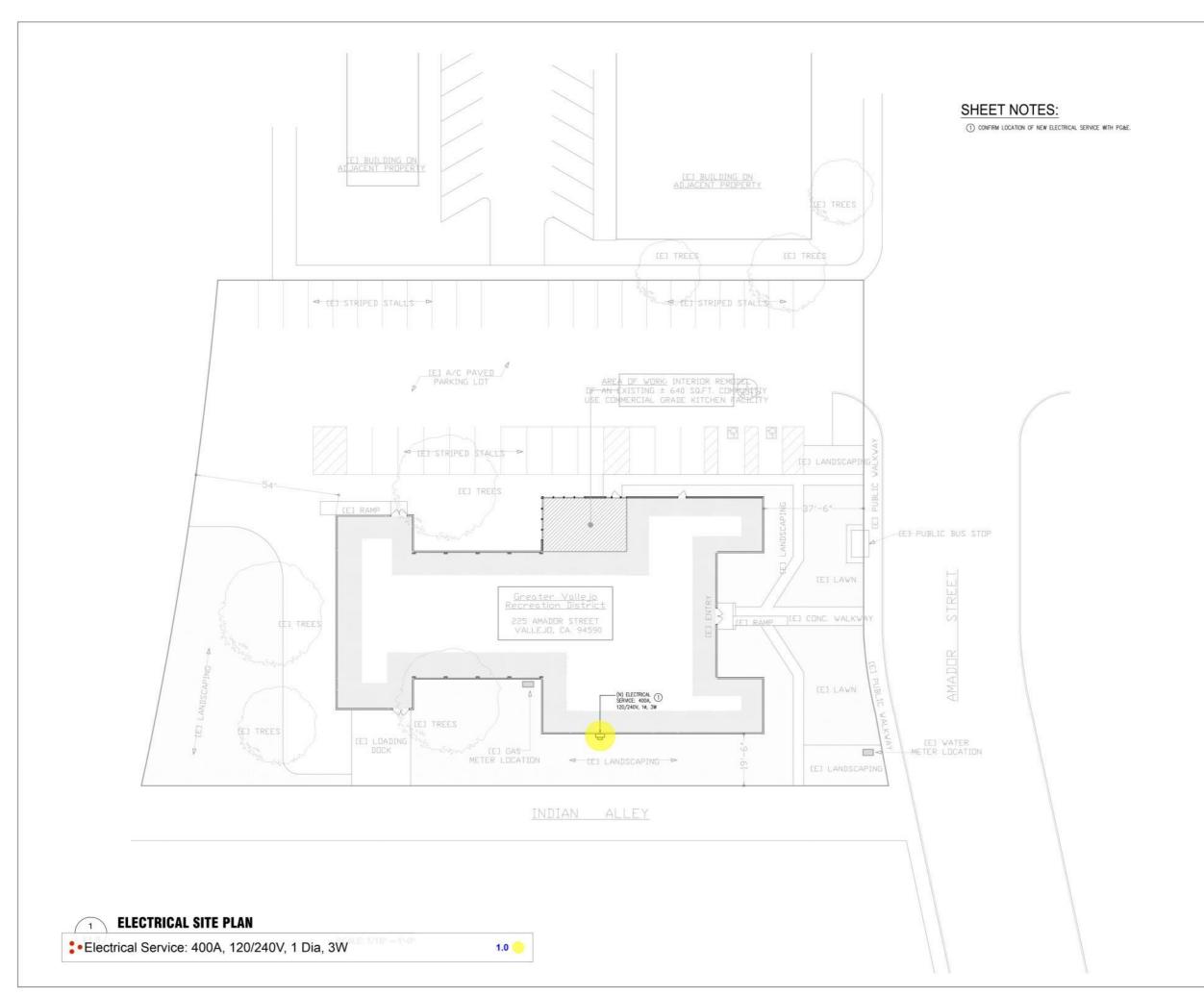
Revisions PLAN CHECK REV 11/13 R2 PLAN CHECK REV 01/06 R3 PLAN CHECK REV 02/20 RA CLIENT REV 03/12/21

- Community Center Kitchen The Greater Vallejo Recreational District 225 Amador Street Vallejo Ca. 94590 GVRD For:

225 Amador

Waste Line Plai Scale: As Noted

MAR. 2021



Kitchen TI & Electircal Service Upgrade

255 Amador Street Vallejo, CA 94590





Community
Center

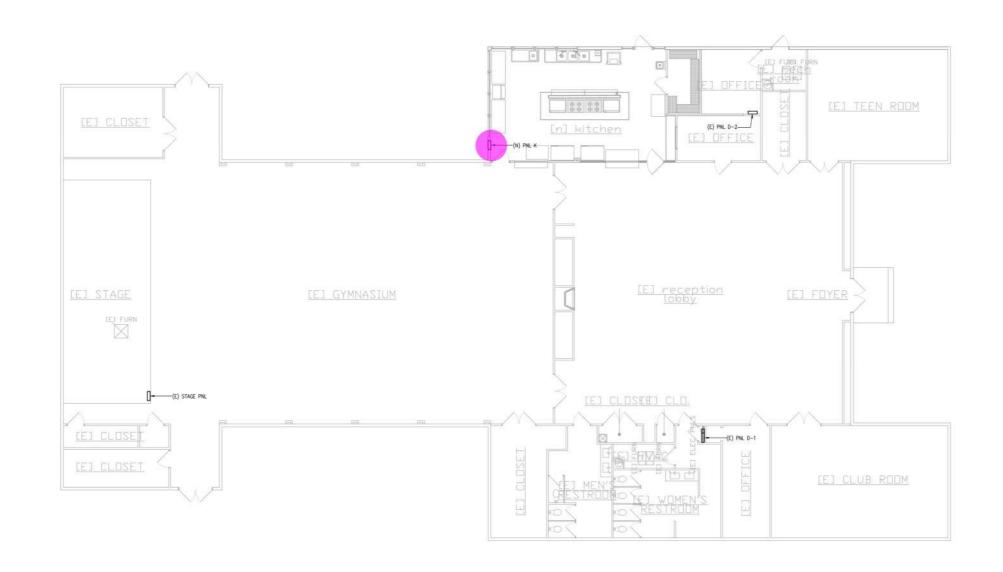
225 Amador Street Vallejo, CA 94590

ELECTRICAL SITE PLAN

PERMIT SET 03 NOVEMBER 2020

JOB NO:	19-0005
SCALE:	AS SHOWN
DATE:	02 JAN 2019
COPYRIGHT:	
REVISIONS:	
DRAWN BY	222

E1.0



1 ELECTRICAL PANEL LOCATIONS

SCALE: 1/8" =1'-0"

Kitchen TI & Electircal Service Upgrade

255 Amador Street Vallejo, CA 94590





Community
Center

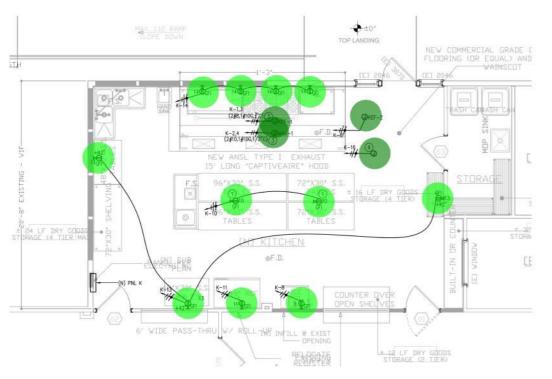
225 Amador Street Vallejo, CA 94590

ELECTRICAL PANEL LOCATIONS

PERMIT SET 03 NOVEMBER 2020

JOB NO:	19-0005
SCALE:	AS SHOWN
DATE:	02 JAN 2019
COPYRIGHT	:
REVISIONS:	
DRAWN BY	
	7.5

E2.0



ELECTRICAL POWER PLAN - KITCHEN E2.1 SCALE: 1/4" = 1'-0"

GENERAL NOTES:

- VERIFY MOUNTING HEIGHT AND EXACT LOCATIONS OF ALL ELECTRICAL DEVICES PRIOR TO ROUGH-IN. REVIEW ARCH DRAWINGS AND CONSULT WITH OWNER.
- 2. CONFIRM DEVICE COLORS WITH ARCHITECT AND OWNER.
- RATING OF RECEPTACLES SHAL BE 20A, 120V; UNLESS SPECIFIED OTHERWISE.
- CONDUCTORS SHALL BE COPPER. MINIMUM CONDUCTOR SIZE SHALL BE #12 AWG.
- ALL CIRCUIT NUMBERS ASSIGNED TO DEVICES, FIXTURES, AND EQUIPMENT AS SHOWN ON THE PLANS SHALL BE VERIFIED IN FIELD. CIRCUITS SHALL BE UPDATED AND SHALL BE REFLECTED CORRECTLY ON THE RECORD SET DRAWNOS PROVIDED TO OWNER.
- PROVIDE APPROVED HANDLE TIES FOR CIRCUIT BREAKERS SERVING MULTIWIRE BRANCH CIRCUITS PER CEC 210-4(B) FOR SIMULTANEOUS DISCONNECTION OF UNGROUNDED CONDUCTORS.

SHEET NOTES:

1 RECEPTACLE HUNG FROM CEILING WITH SO CORD WITH STRAIN RELIEF. BOTTOM OF RECEPTACLE TO BE 3"-0" ABOVE WORK TABLE TOP, CONFIRM WITH OWNER.

(2) CONNECT CIRCUITS TO LIGHTS VIA DIMMERS, LIGHT SENSORS, OCCUPANCY SENSORS PER

Ground Fault Inlet KEF-1 Junction

🕻 • Recessed 6" Downlight. LED w/ 0-10V Dimming. Lamp Shall Be Shatter-P9.0 🛑

LED Exit Sign & Emergency Light Combination w/ 90-Minute Battery Back 3.0

Surfacce Mounted LED (2'x4') Light Fixture w/ 0-10V Dimming

*Wall Mounted On/Off Switch w/ Raise Lower Dimming Control

Ceiling Mounted Dual Technology Motion Sensor



E2.1

ELECTRICAL LIGHTING PLAN - KITCHEN

SCALE: 1/4" = 1'-0"

TYPE	DESCRIPTION	LA	MPS	CIRCUIT	WATTAGE	MFG & CATALOG.	APPLICATION NOTES	
	DESCRIPTION	TYPE COLOR		TYPE	VOLTS	MATTAGE	and a chineso,	HI I DOMINON HOLES
FI	NEW RECESSED 6" DOWNLIGHT. LED WITH 0-10V DIMMING. LAMP SHALL BE SHATTER-PROOF	LED	4000K	120V	35	LITHONIA LDN6 SERIES	FIXTURE SPEC SHALL BE CONFIRME WITH OWNER PRIOR TO BID	
F2	NEW SURFACE MOUNTED LED 2'X4' LIGHT FIXTURE WITH 0-10V DIMMING	LED	4000K	120V	40	LITHONIA 2ACLX4 40L		
х	LED EXIT SIGN AND EMERGENCY LIGHT COMBINATION WITH 90-MINUTE BATTERY BACKUP	LED	(4)		-	LITHONIA LIGHTING ECR SERIES		

LIGHTING CONTROL DEVICE

LEGEND:

DIMMERS, OCCUPANCY SENSORS,
LIGHT SENSORS, POWER PACKS SHALL BE
INTERCONNECTED FOR INTEGRATED CONTROL
SYSTEM COMPLIANT WITH CALIFORNIA ENERGY EFFICIENCY STANDARDS 2016.
SYSTEM COMPLIANT WITH CALIFORNIA ENERGY EFFICIENCY STANDARDS ADDITIONAL
CONTROL MODULES AS REQUIRED. PRIOR TO BID ELECTRICAL CONTRACTOR SHALL OBTAIN SHOP DRAWINGS
FROM LIGHTING CONTROLS MANUFACTURER TO DETERMINE COMPLETE SCOPE, INCLUDING EXACT QUANTITY
AND LOCATION OF NETWORKED RELAYS, DAY LIGHT SENSORS, MOTION SENSORS, DIMMERS,, AND
INTERCONNECTING WIRING.

WALL MOUNTED (+48" AFF) ON/OFF SWITCH WITH OCCUPANCY SENSOR.

WALL MOUNTED (+48" AFF) ON/OFF SWITCH WITH RAISE/LOWER DIMMING CONTROL. INSTALL PER MANUFACTURER GUIDELINES. "x" INDICATES CONTROLLED LIGHT FIXTURE, "y" INDICATES 3-WAY OR 1-WAY, "z" INDICATES NUMBER OF CHANNELS.


CEILING MOUNTED DUAL TECHNOLOGY MOTION SENSOR TO PROVIDE COMPLETE AND EFFECTIVE COVERAGE OF THE AREA CONTROLLED. CONFIRM QUANTITY REQUIRED WITH MANUFACTURER, PROVIDE WITH POWER PACK AS REQUIRED.

CEILING MOUNTED LIGHT SENSOR DEVICE.
INTERFACE WITH LIGHTS PER MANUFACTURER

WITH RAISE/LOWER DIMMING CONTROL AND OCCUPANCY CONTROL. INSTALL PER MANUFACTURER GUIDELINES.

Kitchen TI & Electircal Service Upgrade

255 Amador Street Vallejo, CA 94590





GVRD Community Center

> 225 Amador Street Vallejo, CA 94590

ELECTRICAL KITCHEN PLANS

PERMIT SET 03 NOVEMBER 2020

JOB NO:	19-0005
SCALE:	AS SHOWN
DATE:	02 JAN 2019
COPYRIGHT	:
REVISIONS:	
DRAWN BY	
	750

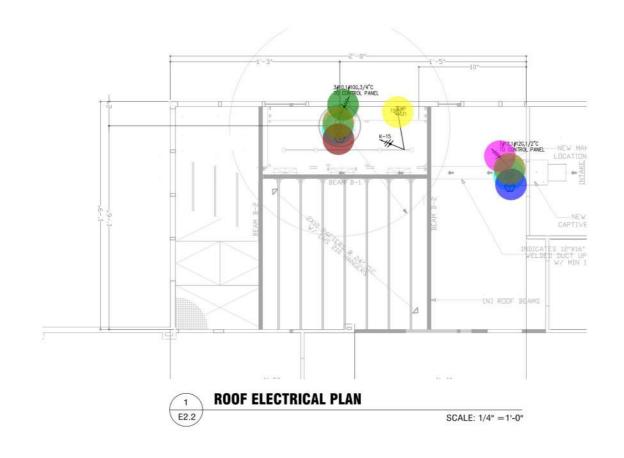
E2.1

11.0

5.0

2.0

3.0



ROOF ELECTRICAL NOTES:

- ALL ELECTRICAL EQUIPMENT, DEVICES, AND CONNECTIONS ON ROOF SHALL BE WEATHER PROOF PER CODE.
- COORDINATE LOCATION AND CONNECTION TO NEW EQUIPMENT WITH MECHANICAL IN FIELD. PROVIDE INDEPENDENT SUPPORT FOR DISCONNECT SWITCHES AS REQUIRED.
- CIRCUIT CONDUCTORS INSTALLED ON ROOF SHALL BE DE-RATED PER CODE FOR LOCAL AMBIENT TEMPERATURE CONDITIONS.
- 4. ALL ROOF PENETRATIONS SHALL BE WATER PROOF.
- 8. ALL REQUIRED DISCONNECTS AND FUSES SHALL BE SIZED PER CODE.
- ELECTRICAL CONTRACTOR SHALL COORDINATE ALL ROOF EQUIPMENT LOCATIONS, QUANTITY, AND ELECTRICAL POWER REQUIREMENTS PRIOR TO ROUGH-IN WITH OWNER, MECHANICAL CONTRACTOR, AND EQUIPMENT MANUFACTURER DATA SHEETS. ALL POWER CONNECTIONS SHALL COMPLY WITH CEC 2016.
- 10.PROVIDE MAINTENANCE RECEPTACLE WITHIN 25-FEET OF EVERY ROOF MECHANICAL EQUIPMENT.

Kitchen TI & Electircal Service Upgrade

255 Amador Street Vallejo, CA 94590

* ELECTRICAL ENGINEERING *

Grewal Engineering
Associates, Inc.

American Canyon, CA 945
Phone: 707-373-9451
Emdi: pjgrewal@abcglobal.

* CONSULTING * DESIGN * STUDIES *



Community
Center

225 Amador Street Vallejo, CA 94590

ROOF ELECTRICAL PLAN

PERMIT SET 03 NOVEMBER 2020

JOB NO:	19-0005
SCALE:	AS SHOWN
DATE:	02 JAN 2019
COPYRIGHT:	
REVISIONS:	
DRAWN BY	

E2.2





Maintenance Department Board Report

11/18/21

Parks and Facilities

- o Highlands Park
 - Landscape contractor completed DG pathway repairs.
- Glen Cove Waterfront Park
 - Solano RCD and Yocha Dehe Wintun Nation had an online community outreach meeting on October 27th to discuss the habitat restoration project; 23 people signed in for the meeting.
 - City of Vallejo, Solano RCD, Yacha Dehe Wintun Nation, VFWD, VWA, GVRD, and the Community had a cleanup event on November 6th.
- Delta Meadow Park
 - Staff installed a smart irrigation controller.
- o Full-time recruitment
 - We are getting two Maintenance Workers starting on November 29th.
- Dan Foley Park
 - We had contractors do fence and field repairs in the synthetic field.
- City Park
 - Staff installed new garbage receptacles.
 - Community cleanup event with the City tool trailer was scheduled on November 13th.
- Grant Mahony
 - Staff installed new garbage receptacles.
- o Fleet Maintenance
 - Staff had a vendor do a demonstration on a parking lot sweeper.

BOARD PROJECTS UPDATE



Date 11/18/2021

TASK	START	END	% COMPLETE	DONE	NOTES
395/401 Renovations				0	
Design Phase	1/1/2018	6/1/2021	100%	Ø	Design phase was reinitiated by project manager after permit issued.
Permit Issued	6/1/2019	6/1/2020	100%	Ø	
RFP	8/1/2021	10/1/2021	100%	Ø	The contract was signed by the contractor; waiting on a tentative start date.
Build	1/1/2022	7/1/2022	0%		
401 Seismic Retrofit					
Design Phase	8/1/2020	12/10/2020	100%	Ø	
Permit Issued	1/5/2021	1/27/2021	100%	Ø	
RFP	3/22/2021	4/30/2021	100%	Ø	
Build	4/27/2021	12/1/2021	70%	0	Contractor is scheduled to pour the foundation concrete footing soon; they continue working on the shear walls.
VCC Kitchen					
Design Phase	1/1/2015	8/1/2020	100%	Ø	Design phase was reinitiated by project manager after permit approval.
Permit Issued	8/1/2019	8/1/2021	100%	Ø	
Engineer's cost estimate	8/1/2021	10/1/2021	100%	Ø	Engineer's cost estimate will be presented to the board; working with the Rec department on the staff report.
Proposed Board Approval	8/12/2022	11/18/2021	0%	0	
RFP	TBD	TBD	0%		
Build	TBD	TBD	0%	0	
Dan Foley Cultural Center					
Upgrades					
Phase design	7/1/2021	10/1/2021	100%	Ø	
RFP	8/1/2021	10/1/2021	100%	Ø	

Build	8/1/2021	2/15/2022	30%	0	Contractor ordered the materials and have a tentative start date for November 15th.
Richardson Electrical					
Design Phase	3/1/2020	12/1/2021	90%	0	Engineer completed the plans and were submitted to PG&E. Design delay due to PG&E committing resources to wildfires.
Permit Issued	12/5/2021	1/15/2022			
RFP	2/2/2022	3/1/2022			
Build	5/2/2022	7/1/2022			
Cunningham Pool ADA					
Upgrades					
Design Phase	11/1/2020	12/1/2021	95%	0	Plans submitted to city for permit. Plan review scheduled for 11/5/2021; staff sent them an email to find out the status on the review of the plans.
Permit Issued	10/5/2021	12/1/2021			
RFP	12/15/2021	1/15/2022			
Build	3/1/2022	6/1/2022			
Grant Mahony Building					
Upgrades and Park					
Lighting					
Design/Assessment Phase	9/1/2021	12/1/2021	10%	0	An architect will perform an evaluation of the building, and will generate a Park pathway lighting plan.
Permit Issued	12/5/2021	2/1/2022			
RFP	2/15/2022	3/15/2022			
Build	5/2/2022	8/1/2022			
PB Projects					
Design Phase	1/1/2020	3/24/2020	100%	Ø	City postponed the projects on 2020 due to the pandemic.
RFP	5/2/2021	6/20/2021	100%	Ø	
Build	11/12/2021	12/31/2021		0	Landscape contractor should start this month working on the smarter green gardens.
Hanns Park Disc Golf				0	
Design Phase	3/1/2021	9/27/2021	100%	Ø	
Equipment	8/26/2021	9/1/2021	100%		

Build 10/6/2021 1/1/2022 80% All the tee pads and sleeves for the baskets group is proposing a tournament on Noven raiser for the GVRD foundation.
--



Finance Department Board Report

11/18/21

Congratulations to Accounting Clerk I Dayna Asbury

 Dayna Asbury has been with the District for 19 years, 14 of which were part time. She was promoted to the full time Accounting Assistant position on October 31, 2016. She has just completed 5 years as a fulltime employee. Congratulations, Dayna!

Annual Report

 We have begun work on the financial section of the Annual Report.

Colusa Property Report

• I have completed the Profit and Loss Statement for the Colusa property and it is included in this board packet.

Webinars

I attended 2 webinars:

California Society of Municipal Finance Officers (CSMFO) - Here Today, Gone Tomorrow: Internal Control Enhancements. This webinar contained a lot of useful information on the importance of internal controls and separation of duties.

Workers' Compensation Case Scenario – CAPRI. This was the first in a series and imparted some very useful information regarding on the job safety.

Budget to Actual Reports

 Currently working on revising the Budget to Actual reports we provide to staff each month. The revised report will give a better view of where each department is with regards to their budget.

Cross Training

 Cross training is moving forward and we are beginning to see the advantages of having everyone trained in all aspects of the Finance Department.



Human Resources Board Report

11/18/2021

Personnel Update:

- Full Time Positions filled
 - Parks Lead Worker Internal employee was promoted to Parks Lead Worker and we still have one more Parks Lead Worker position
 - Parks Maintenance Worker I two new employees starting after Thanksgiving
- Full Time Positions in the process of being filled
 - Recreation Supervisor first round of interviews scheduled
 - Recreation Coordinator (2) accepting applications
- Part-time Personnel
 - HR is assisting staff in onboarding PT staff in both Recreation and Parks/Facilities.

Classification Study:

• GVRD continues to work with SEIU to update classification.

HRIS

HR has completed implementation of our new HRIS. So far it's been really great. It's much more robust than the system we were previously using and allows for us to manage all hiring and onboarding electronically. Additionally, we now have both a dedicated page for all new job openings and have created flyers to post with a QR code. Applicants can now easily apply for our open positions right from their phones.

HR is very excited about this upgrade and these changes.



Greater Vallejo Recreation District









Recreation Department Board Report

11/18/2021

Aquatics:

- High School Water Polo season is finished.
 - o Facility will close at 7:30pm, Monday-Friday.
- Vallejo Aquatic Club is still using the pool from 4:00-7:30pm, Monday-Friday and occasionally on Saturdays.
- Lap Swim is still in high demand. James Lemos closed for the winter, so we will get all those lap swimmers.
- After School at the Pool is at capacity, 25 participants, for the month of November.

Community Centers:

- Reviewing Security Guard Services RFQ and new contract. Only 1 application received.
- As reservations for community centers increase, staffing will need to increase as well. Recruitment for Center Monitors will be available soon.
- Foley Cultural Center is closing November 15th through mid-January for renovations.

Community Events & Children's Wonderland:

- Nightmare on Glenn Street was a huge success with 440 total attendees (275 kids and 165 adults)
- The Park remains open Wednesdays-Mondays through November and will only be opened Saturdays and Sundays beginning in December.
- Planning for the Winter at Wonderland special event has begun this event will include our annual: tree lighting, toy giveaway and fun activities for the entire family!

Sports:

- All natural grass fields are closed for field maintenance until Spring 2022.
 Dan Foley Artificial Turf field is the only athletic field still available for reservations.
- GVRD-National Academy of Athletics youth basketball clinic beings November 13th with 27 participants enrolled ages: (6-12).
- GVRD Sports-Department is adding Adult Coed Kickball and programming; all sorts of sports programs, basketball, soccer, flag football, t-ball for ages 3-13 and youth and adult fitness classes for ages (6-12 and 18+) at the Vallejo Community Center in Winter-Spring 2022.

Youth Services:

 Halloween door decorating contest by Cave, Glen Cove, Pennycook, and Wardlaw Kid's Club After School programs. The winner is...Congrats Pennycook!



Activity Guide:

- Recreation Services has begun working on Spring 2022 programs and events.
- 2,000 copies will be printed and delivered to GVRD by the end of December.



General Manager Board Report

11/18/2021

- I am still waiting for the school district response regarding Franklin.
- I have another meeting with the City Staff and Solano Land Trust regarding McIntyre in December.
- The City provided us with a study regarding Mare Island Preserve
- We met with the City regarding a California cleanup grant, and will be moving forward and including Vallejo Flood and Waste Water District as we have decided on the Lake Dalwigk site, and all three are property owners there.
- I am still working with the City regarding the Per Capita Grant, as they now have moved the lease extension from their legal department to community development. This puts us closer to the deadline and we may lose out on \$170,000 for the pool. We had been working with the City for over a year regarding language required by the State. This may have an effect on the other grants we applied for if the City does not cooperate.
- Prop 68 grants have postponed updates to applicants until December.
- I have included a draft of projects that I am working on. Please add any projects I may have forgotten, and then I will update with details.
- Thanks to staff for covering whilst I was on vacation for 4 days.
- The RFP for Strategic planning went out.
- The RFP for Marketing went out this week.
- We will have an all-staff Lunch and Holiday meeting December 7th or 8th. The board is invited to attend. Details to come.

BOARD GM PROJECTS UPDATE



Date 10/28/2021

TASK	START	END	% COMPLETE	DONE	NOTES
McIntyre Property				0	
Assigned to Legal			0%		
Assigned to GM			0%		
			0%	0	
Franklin Middle School					
			0%	0	
			0%	0	
10 year Master Plan					
	3/17/2020	10/28/2021	100%		
3.18 Impact Fee study					
			0%	0	
			0%	0	
Plunge Prop 68					
			0%	0	
			0%		
Prop 68 Wilson Park					
			0%	0	
			0%	0	
Prop 68 Children's Wonderland					
			0%	0	
			0%	0	
Prop 68 Washington Park					

	0%	0	
	0%	0	
Prop 68 Richardson Park			
	0%		
	0%	0	
Grant Mahony Building	3,0		
Upgrades and Park Lighting			
	0%	0	
	0%	Ŏ	
PB Projects SVCC			
	0%		
	0%		
PB Projects Setterquist		0	
	0%	0	
	0%	0	
Hanns Park Disc Golf		0	
	0%	0	
	0%	0	
ADA upgrades to BRS		0	
	0%	0	
	0%	0	
ADA 395 and 401	00/	0	
	0% 0%	0	
McIntyre Ranch		0	
Legal to handle	0%	0	
Passed to GM	0%	Ö	
	0%	0	
Impact Fees Request		0	
	0%		

	0%		
OPEB		0	
	0%		
	0%	Ō	
CAL PERS REFI		0	
	0%		
	0%		
Utilities Solar		0	
	0%		
	0%		
Classification Study		0	
	0%		
	0%		
Board Training		0	
	0%		
	0%	0	
Strategic Planing		0	
	0%		
	0%		
Marketing Division		0	
	0%	0	
	0%	0	

GVRD | Website Comparison

Website Company	Pricing	Pros	Cons
Streamline	\$300/month-Based on District Budget	Secure and ADA Compliant	Photo sizing/cropping
	No Fees until 2022- New Customer Promotion	Easier Navigation for updates and public use	Simple design
	Optional: \$70/month- Engage Feature (external newsletter tool)	Option to add a newsletter tool- will convert any webpage into an email, includes email analytics	
		No Set-up costs or contract. Month to month billing	
		Designed specifically for Special Districts	
		Special District Specific automation tools	
		Education and Support Community Available	
		Can build forms into webpages	
		Contact Us Form- Customers can quickly submit a question/comment	
Total Cost Per Year: \$3600		Built in Transparency & Accessibility Compliance Checker	
Website Company	Pricing	Pros	Cons
OC Interactive (Word Press)	\$125/month	Low Cost	Difficult to Navigate
	\$500 Year-Security Updates/Site Maintenance	Photo cropping options	Additional purchase of ADA plug-in required
	\$1500-Install AccessiBe Integration Plug-in ADA Compliance	Visually Appealing	Inconsistant Software Updates
			Too Many Plug-Ins
			Delayed Support
			Hidden Fees
			Yearly charge to perform site updates/maint.
			General Website-Not specific to Special Districts