# Cunningham Aquatic Complex







#### **Successes**

- 1. Renovations of Cunningham Aquatic Complex!
- 2. Lap Swim
  - a. July 1, 2021- March 21, 2022= 5,193 Lap Swimmers for \$35,861; average 28/day.
- 3. Recreation Swim
  - a. July 1, 2021 August 13, 2021= Revenue: \$9,036
- 4. Swim Lessons are in demand.
  - a. 2022 Spring Private Swim Lessons are full and can be increased.
- 5. Camp Programs are in demand.
  - a. After School at the Pool/Aquatic Spring Break Camp have the max 20 participants/session.
  - b. 2019-20 After School at the Pool totalled 142 participants.
  - c. August 2021 April 2022 = 174 registered participants.
- 6. Contractual Classes
  - a) Vallejo Aquatic Club, Yearly Revenue=\$46,752
  - b) Solano Polo, Yearly Revenue=\$10,368
  - c) VCUSD High School Swim, Yearly Revenue = \$3,024
  - d) Water Polo Teams, Yearly Revenue= \$4,294.50
  - e) Swim Meets, Yearly Revenue= \$7,651








## **Successes**Floating Pumpkin Patch

- Cunningham offered its first Halloween event.
- 80 participants
- Revenue: \$768





## Challenges





- 1. Finding Lifeguards / Swim Instructors / Camp Leaders
  - a. Week-long certification
  - b. Limited applicant pool to cover shifts
- 2. Not enough Lifeguards to fill the hours needed
- 3. Retaining Lifeguards
  - a. Burnout is high due to low staffing



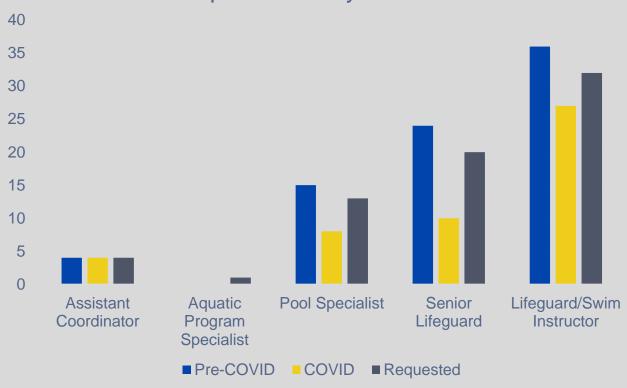
## Challenges -Lifeguard Levels



- 48 lifeguards = 1,290 hours of Aquatic programs.
- Week 1 of summer programming =
  1,582.5 hours of Aquatic programs.
- The difference is 292.50 hours.

Week 1: 6/20 - 6/24			
Total Hours Needed			
1582.5			
Swim Lessons - Morning	183		
Swim Lessons - Afternoor	258		
Swim Lessons - Saturday	22.75		
Swim Lessons - Friday	24		
Water Exercise	6.25		
Lap Swim - Early	36		
Lap Swim - Morning	45		
Lap Swim - Afternoon	67.5		
Lap Swim - Night	50		
Rec Swim - Afternoon	39		
Rec Swim - Night	63		
Rec Swim - Saturday	36		
Camps	419.5		
Dive-In Movie Night	12.5		
Friday Staff Training	220		
AC Office Hours	100		
Staff Hours Worked	# of Staff	Hours Per week	Total Hours worked
Lifeguard (Work Permit)	13	20	260
Lifeguard	15	30	450
Sr. Lifeguard	9	30	270
Pool Specialist	6	30	180
Aquatics Program Spec.	1	30	30
Assistant Coordinator	4	25	100
Total	48		1290

#### **Aquatic Staff by Position**



## Lifeguard Levels continued

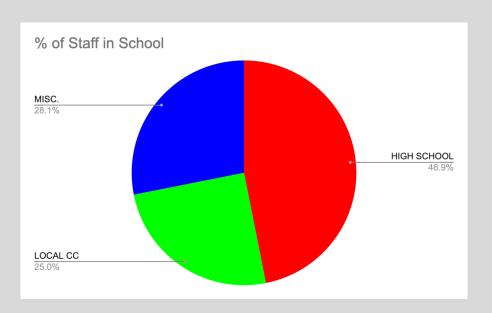




- Availability Limitations:
  - a) Sick leave
  - b) Vacations
  - c) Other jobs
  - d) Sports
  - e) CalPers Hours = 1000
  - f) Work Permit = 20/week
  - g) Summer school

## Challenges -Lifeguard Levels

• High school lifeguards = 46.9% staff.

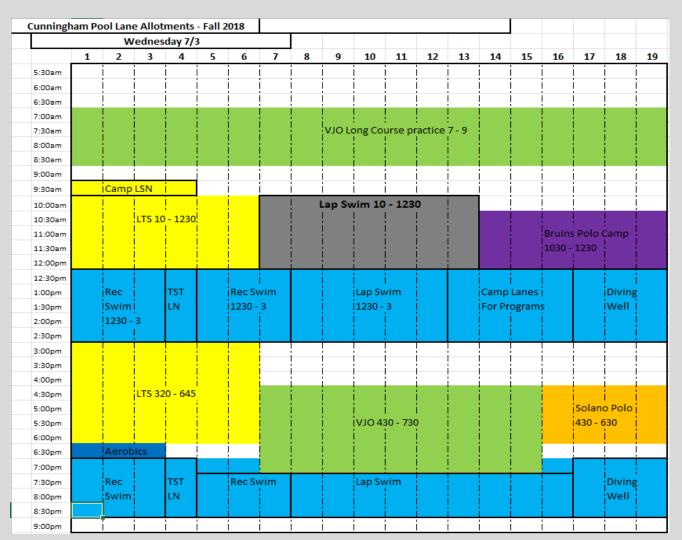




#### **Lane Allotments**

**July 2018** 

84% Usage



#### **Lane Allotments**

April 2022 40.8% Usage

uecday																					
	1	2	3	4	5	6	7	8	9	10	- 11	12	13	14	15	16	17	18	19		
5:00 AM																					
530am																					
600am										Lap Swim 5:30 - 7:30am					VJO 5:30am-7am						
630am																					
700am																					
730am																					
800am 830am																					
900am																					
930am																					
1000am																					
1030am																					
1100am										Lap Swim	10am-1pm										
1130am																					
1200pm																					
1230pm																					
100pm																					
130pm																					
200pm																					
230pm																					
300pm																					
330pm																					
400pm																					
430pm																					
500pm		LTS				SPSV 4-5								VJO 4-7:3	0pm						
530pm						VHS 5:15-6:30pm															
600pm						JBHS 6:30	1-7:45pm														
630pm																					
700pm		Water Ex 6	:50-7:30pn	n																	
730pm																					
800pm 830pm																					

## 730 Aquatics Budget





- Historical Data
  - o 2017: Expenditure: \$745,825.30, Revenue: \$341,567.30, Subsidy: 54.2%
  - o 2018: Expenditure: \$772,887.80, Revenue: \$350,739.02, Subsidy: 54.6%
  - o 2019: Expenditure: \$748,795.59, Revenue: \$210,019.50, Subsidy: 71.9%\*
  - o 7/1/21-2/28/22: Expenditures: \$563,105.42, Revenue: \$187,212.57, Subsidy: 46.5%.
- Pool Expenses, 7/1/21-2/28/22
  - o PG&E \$63,392.90
  - o Pool Chemical Supplies \$38,734.41
  - Plant Equipment Repairs \$14,554.97 (Tarps for small pool / Tarp roller wheel)

<sup>\*</sup>Partial COVID closure

## **Challenges - Swim Lessons**





- 1. COVID restrictions reduced class sizes.
  - 1. Pre-COVID = 10
  - 2. COVID = 5
- 2. Scheduling conflicts limit Private Swim Lessons.
  - 1. Pre-COVID = 2-3 per time slot
  - 2. COVID = 1 per time slot

#### Solution





- Increase number of Lifeguards by:
  - Recruitment
  - Salary incentives
  - Certification reimbursement program
  - More training opportunities
  - Decrease burnout
- Increased number of Lifeguards allows for more programming opportunities.

## **Programming Possibilities**

- 1. Special Events
  - a. Winter Polar Plunge
  - b. Underwater Egg Hunt
  - c. Floatopia
- 2. Night Recreation Swim (M-F 7:30-9:00pm)
- 3. Weekend Recreation Swim (Sat 12:30-3:30pm)
- 4. GVRD Swim Team
  - a. Youth and Masters Program
- 5. Provide more than 24 weeks a year of Swim Lessons.
- 6. Jack and Jill of America Vallejo Chapter
  - a. Scholarship program to supply children of low-income households with Swim Lessons.







## Thank you!



### **Questions?**

